

FISHING. IT'S IN OUR BLOOD.

While plenty of companies sell aluminum fishing boats today, we've been in business since 1903. That's when a young visionary named Arthur Schrock hand crafted the very first boat for the company that went on to become Starcraft. Before long, Starcraft boats established an international reputation for their smooth, dry ride, their innovative fishing features, and their exceptional build quality. We set the standards among North American boat builders with breakthrough designs and countless industry firsts—including our exclusive Lifetime +6 warranty. We're proud of our heritage and the timeless values that continue to guide us forward today.

Now led by the fifth generation of the Schrock family, Starcraft Marine continues to lead the industry with innovative interior layouts that maximize interior space and high-performance hulls that deliver exceptional strength, fuel economy and performance. That's why so many top professional guides and touring pro anglers across North America rely on Starcraft when there's money on the line. We work closely with a select team of top anglers and apply their knowledge and input across our entire lineup, bringing pro features to great models that fit every budget.

While a lot has changed since 1903, what has remained steady is our unwavering commitment to quality and innovation. We invite you to explore the 2021 lineup and see why generation after generation of serious anglers continue to rely on Starcraft. Because when fishing's in your blood, only the best will do.




From left to right: Cinda McKinney, Susan Graff Sara Barrett, Peter Barrett



Sara (Schrock) Barrett, Susan (Schrock) Graff, Cinda (Schrock) McKinney



Sadie and Nate Barrett, Fifth Generation Schrock Family Members



Caleb Barrett, Fifth Generation Schrock Family Member

• 100% administered by Starcraft Customer Service Department

Transferable to second owner



THE INDUSTRY'S BEST WARRANTY. **PERIOD.**

- Limited lifetime warranty on hull and structure
- 6-year warranty on all components, carpet, upholstery and electronics
- All parts and labor

The only warranty with 250 years of heritage behind it.













THE CHOICE OF THE PROS.

Starcraft is proud to work with an elite team of top professional guides and leading tournament anglers competing at both the local and national level throughout North America. With numerous World Championship and Team-of-the-Year titles to their credit, Team Starcraft anglers demand nothing less than the highest level of performance and reliability, day after day. These anglers share their experiences and insights with our engineers, providing tremendous feedback from real world, on-the-water experience. It's the kind of insider knowledge that helps us to continually fine tune our designs and build better boats that anglers can take pride in.

PRO TEAM

- I. Bob Angello Nashville, TN
- 2. Rob Barnes Lake Orion, MI
- 3. Tim "The Barbarian" Boetsch ^{Sunbury, PA}
- 4. Ryan Buddie North Ridgeville, Of
- 5. Mark Broderick Blaine, MN
- 6. Ed Clements Bay City, MI
- 7. Mark Carr Perrysville, OH
- 8. Dean Cushman Wolverine Lake, MI
- Kurt Doller Sandusky, OH
 Leon Dykas
- Torrington, CT
- **11. Roger George** Fresno, CA
- 12. Greg Gorsuch Sault Ste Marie, MI
- 13. Chris Gupton Campbellsville, KY
- 14. Brian Holmer Thief River Falls, MN
- Waterville, OH 16. Philip Jacks<u>on II</u>

- 17. Randy Kisley Mount Pleasant, WI
- 18. Ferd Lohman Cheviot, OH
- **19. Jeffrey Manz** Vanderbilt, MI
- 20. Bill Murray Brighton, MI
- 21. Mark Romanack Tustin, MI
- 22. Jake Romanack Marion, MI
- 23. Ryan Sagady Bay City, MI
- 24. Nathan Seiferlein Chesterfield, MI
- 25. David Shipman Weston, MO
- 26. Luke Wassegijig Wikwemikong, Manitoulin Island, Ontario, Canada
- 27. Ron Winter Essex Junction, VT
- 28. Darrell Wood Sandusky, OH
- 29. Greg Yarbrough, Team Captain Port Clinton, OH
- **30. Gary Zart** Parma, OH



GENERATION 2 MEET THE NEW BOSS.

AVAILABLE ON THE DELTA AND STORM SERIES.

Starcraft's all-new Vertex Performance Strake (VPS) hull sets the standard for high performance in aluminum fishing boat design, providing unrivaled acceleration, unequaled handling and the highest ride quality in the industry.

Specially designed, integrated performance strakes carve the surface as you open the throttle, feeding nothing but clean, undisturbed water to the propeller for maximum bite. That means noticeably faster hole shots and a quicker time to plane, even when running with a full tournament load. What's more, VPS keeps the boat on plane at lower speeds, so you can breeze through no-wake zones without making a splash.


Break out to the big water and you'll immediately feel the VPS difference, with its unprecedented stability and its higher, drier ride. That's something everyone can appreciate, especially in a good walleye chop.

Best of all, VPS lets you achieve this incredible level of performance with smaller, lighter, more fuel-efficient engines to help reduce ownership costs. Because let's face it, it's more fun to spend that extra cash on new tackle instead of gas.

Featured on select Delta models.

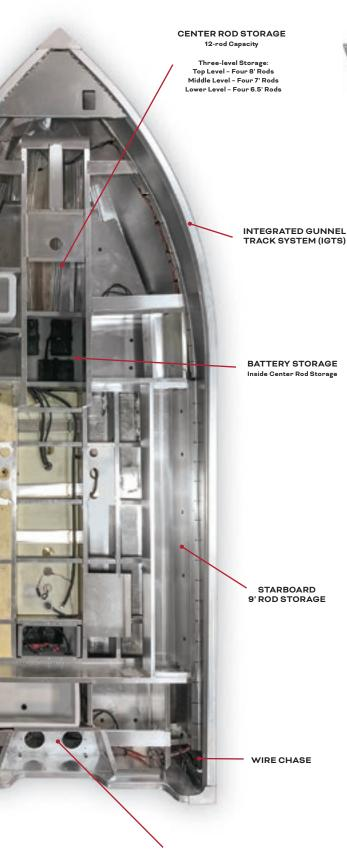
THE NEW VPS HULL PROVIDES BEST-IN-CLASS PERFORMANCE:

- Undisturbed water to prop
- Faster hole shot
- Quicker time to plane
- Higher & drier ride
- Greater stability
- Less HP required



TRACK SYSTEM (IGTS) BOW LIVEWELL Aerated and Timed LIVE BAIT WELL FULL FLOTATION FOAM STERN LIVEWELL Aerated, Timed, Recirculating and Pumped Out WIRE CHASE ACCESS TO LIVEWELL FITTINGS

INTEGRATED GUNNEL



PUMP ACCESS

GENERATION 1 POWER-TRAC HULLS - PROVEN PERFORMANCE

STANDARD ON FISHMASTER, STX, TITAN AND SUPERFISHERMAN.

INNER STRENGTH

Starcraft's legendary Power-Trac Hull[®] rides on our exclusive Torsion Beam Construction (TBC) stringer system for a smoother ride in rough water. Longitudinal machine-formed ribs deliver the ideal balance of strength and flexibility to smooth out rough seas and maintain absolute control.

LEGENDARY HANDLING

Reverse chines and an aggressive deadrise at the transom conquer the waves for an unbelievably smooth and dry ride. Apart from providing smoother planing performance, our Power-Trac Hull design improves handling in all water conditions for a more pleasing ride and better fuel economy.

HIGH AND DRY

Power-Trac Hulls raised eyebrows when they were first introduced, and they continue to lead the industry today with their smooth handling and dry ride. The combination of spray rails rolled into the side panels and Power-Trac's reverse-chine design beat down spray and keep water out of the boat—something you especially appreciate when heading out on those cold mornings early or late in the season.

J E

EXCLUSIVE PERFORMANCE OF THE POWER-TRAC HULL®

Starcraft's legendary Power-Trac Hull® uses our exclusive Torsion Beam Construction (TBC) stringer system and a high degree of deadrise to deliver the smoothest, driest ride you can get. Longitudinal machine-formed ribs flex with the chop to minimize pounding in heavy waves for truly game-changing performance.





SOFT & SMOOTH RE-ENTRY

When it comes to rough water, a great ride depends on the re-entry of a boat. Starcraft's exclusive Power-Trac Hull and aggressive deadrise at transom in combination account for one of the softest rides in rough water.

OUR COMMITMENT TO YOU: SUPERIOR CRAFTSMANSHIP.

As passionate anglers, we know firsthand all the things that create a better fishing experience. It starts with better materials, superior construction methods and innovative hull designs that deliver the very best ride and handling in all types of water. It also means delivering better fishing foundations: larger bow platforms, state-of-the-art livewells, exciting consoles and plenty of secure rod storage. And it's topped off with top-quality factory-installed features and an impressive, durable paint finish that's worthy of carrying our name.



HEAVY GAUGE ALUMINUM is de-coiled into flat sheets that are ready to be cut, bent and molded for production.



CNC ROUTED parts are cut out on a router to the exact dimensions to fit perfectly into every boat.



ONE-PIECE ALUMINUM BOTTOM is folded and molded to the greatest intrinsic shape.



RIVETED for superior strength, allowing the flexing needed for a smooth, dry ride.



5052 H34 Marine-grade, 100-gauge aluminum resists dents, dings and corrosion for years of reliability.



THROUGH-BOLTED TRANSOM BRACES allow for the high horsepower engines.



POWER-TRAC HULL® combines longitudinal, machine-formed ribs with Starcraft's exclusive Torsion Beam Construction (TBC) stringer system that flexes with the waves instead of against them, providing greater strength and a smoother ride. Available on Fishmaster, STX, Titan, Superfisherman, Renegade and Stealth models.



7-LAYER MARINE-GRADE PLYWOOD FLOORS injected with urethane foam deliver maximum buoyancy, and all carpet and vinyl is installed with spray adhesive to avoid any loose fitting materials.



FULL PAINTED HULLS are primed before painting and baked twice to provide showroom looks for years to come.



ALL DECALS are installed by hand, giving the boat a finished look that is unmatched.

YARBLOW VENTILATION SYSTEM

Starcraft is proud to offer the exclusive Yarblow Ventilation System that better protects your expensive fishing gear and tackle by preventing rust and corrosion. Yarblow uses pressurized air to eliminate mold and mildew in the bilge and dry storage areas resulting from humidity and normal precipitation. It's all part of our commitment to providing peace of mind and giving you more value for your investment.





CONVENIENT, RELIABLE, STATE-OF-THE ART LIVEWELLS

You can count on Starcraft for large-capacity, state-of-the-art aerated livewells to hold your catch and keep it fresh all day. Select models feature an aerated, timed and recirculating livewell with an integrated baitwell and oxygenator.



FRESHCATCH LIVEWELL

Our aerated livewells are timed for convenience and feature a PowerStream nozzle, a single bilge and black thru-hulls.



FRESHCATCH PRO LIVEWELL Our pro livewells are aerated and timed, plus they feature a

timed, plus they feature a recirculating pump to move more water and oxygen into the tanks to keep fish active. Highlights include a PowerStream aerator, black thru-hulls and PowerStream nozzle.

C-ZONE DIGITAL WIRING SYSTEM



Simplify your boat's operation system with C-Zone digital wiring. C-Zone, standard on all Storm series boats, gives you complete control of all electrical functions with the touch of a button. From monitoring pump levels, battery levels and other critical functions, to optimizing the onboard environment via a multi-circuit switch, you can take your boat to the next level of performance and sophistication when you let C-Zone do the thinking.

STORM SERIES STANDARD FEATURES:

- Clean Dash
- Dash-mounted Waterproof Switch PadCan be Integrated with MFD
- Simple Installation and Maintenance
- Integrated Circuit Protection
- Complete Control
- Navigation Lights
- LED Lights
- Stereo System



You can count on Starcraft fishing boats to be backed by the industry's best warranty. The exclusive Lifetime +6 warranty provides a limited lifetime warranty on the hull and structure and a 6-year warranty on all components, including carpet, upholstery and electronics. The warranty covers all parts and labor and is transferable to a second owner.

BOW PLATFORMS

Starcraft fishing boats feature wide beams and large, open casting platforms. Flush in-floor storage and livewells give you unobstructed space for maneuvering. And the enhanced interior depth of our deep-V hulls provides added safety in rough conditions.



CONSOLES

Starcraft deluxe consoles are sleek and contemporary with sports car styling and ergonomic comfort at the helm. Select models feature a full array of fog-free gauges, hydraulic steering, lighted rocker switches and space to conveniently mount a sonar unit.



ROD STORAGE

Our rod storage spaces are designed to give you the ability to take and easily access all your favorite gear. Select models feature lockable bow in-floor center storage that safely stows up to eight rods.



OVERHEAD KEY



Storage 📉 Rod Storage 📩 Livewell

DELTA

DELTA 188 DC • Shown with Optional Sonar Unit

WHEN SECOND BEST WON'T DO.

Fishing isn't just something you do. It's part of who you are. Sound familiar? Then meet your new fishing buddy—Delta, by Starcraft. With a full load of pro features like twin FreshCatch livewells, a big raised bow casting deck, locking in-deck rod storage and a pro-style console with plenty of space for electronics, Delta is made to fish hard day after day—just like you. Delta plays hard too, which is why it comes in your choice of side console, dual console or fish-and-ski floorplans, in lengths from 17' to 18'.







	Max HP*	Fuel Capacity (gal.)**	Length Overall	Beam	Dry Weight (Ibs)	Max Capacity (Ibs)	Capacity (Persons / Ibs)	Inside Depth	Seats	Depth	Transom Height (Engine)	Bottom Gauge	Side Gauge	Deadrise (Deg. at transom)	
Delta 188 DC PRO	175	38	18'11''	96"	1792	1600	6 / 850	23"	3	41"	25"	.125"	.080"	15°	
Delta 188 SC PRO	175	38	18'11"	96"	1742	1600	6 / 850	23"	3	41"	25"	.125"	.080"	15°	
Delta 188 DC	175	38	18'11"	96"	1792	1600	6 / 850	23"	3	41"	25"	.125"	.080"	15°	
Delta 188 FXS	175	38	18'11"	96"	1792	1600	6 / 850	23"	3	41"	25"	.125"	.080"	15°	
Delta 188 T	90	38	18'11"	96"	1603	1600	5 / 700	23"	3	41"	25"	.125"	.080"	15°	
Delta 178 DC PRO	150	32	17'11''	96"	1731	1600	6 / 825	22"	3	39"	25"	.125"	.080"	15°	
Delta 178 SC PRO	150	32	17'11''	96"	1701	1600	6 / 825	22"	3	39"	25"	.125"	w.080"	15°	
Delta 178 DC	150	32	17'11''	96"	1731	1600	6 / 825	22"	3	39"	25"	.125"	.080"	15°	
Delta 178 FXS	150	32	17'11"	96"	1731	1600	6 / 825	22"	3	39"	25"	.125"	.080"	15°	

*Hydraulic steering is required for all 150HP and above.

**Starcraft uses diurnal EPA certified tanks which may hold less than listed content by approximately 10%.





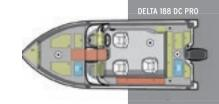
INTEGRATED **GUNNEL TRACK** SYSTEM

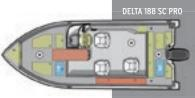
STERN FRESHCATCH

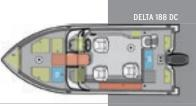


LOCKABLE CENTER ROD STORAGE

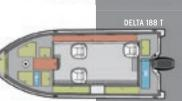






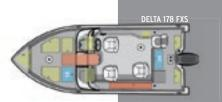














STANDARD FEATURES:

- Aerated Stern Livewell
- Lockable Bow Storage

- Removable Baitwell Cooler (188 Only)

- Main Floor Fast-draining System

POPULAR OPTIONS:

- Sonar Unit

- Trailerable Ratchet Cover

- Yarblow Drying System





COLORS:



Sapphire Blue with Silver Stripe

Burgundy with Silver Stripe

Black with Silver Stripe





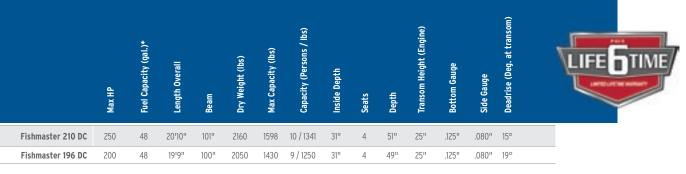
FISHMASTER

FISHMASTER 196 • Shown with Optional Sonar Unit

BIG WATER = **BIG FISH**.

With its deep-V Power-Trac Hull, massive freeboard and wide, flaring bow to keep spray out of the boat, Fishmaster is the big-water angler's ultimate choice. The massive, open cockpit offers plenty of interior depth and the protection of a full windshield for all-weather comfort out on the big water. Roomy port and starboard rod storage and removable jump seats give this ride incredible convenience and versatility, while its iron-tough all-vinyl flooring makes cleanup a snap. Want to stop and cast? Fishmaster still offers a raised bow deck, complete with a mounting pad for an electric motor. No boat delivers greater big-water versatility.





*Starcraft uses diurnal EPA certified tanks which may hold less than listed content by approximately 10%.



COLORS:

Sapphire Blue with Silver Stripe

Burgundy with Silver Stripe

Black with Silver Stripe







STANDARD FEATURES:

- Lifetime +6 Warranty
- 7-ply Pressure Treated Floor and Deck
- Low Back Helm Chair with Slider
- In-floor Storage
- Convertible Rear Seating
- Center Bow 41-gallon Livewell
- Fisherman's Top
- Wraparound Windshield
- Full Vinyl Cockpit and Casting Platform
- Four Pro Style Wood-free Fishing Seats
- Hydraulic Tilt Steering
- Power-Trac Hull®
- Center Storage Box
- JENSEN MS3A Stereo with Bluetooth®
- Washdown Kit
- EVA Soft Touch Traction Mat Inside Cockpit and Top Deck
- Bert's Custom Tackle Rod Tracks (Two Sets – 24" & 48")

POPULAR OPTIONS:

- Sonar Unit
- 12/24V Trolling Motor
- Battery Charger
- Additional Pro Style Wood-free Fishing Seat
- High Back Helm Chair
- Fuel/Water Separator
- Kicker Engine Pre-Rig
- Snap-on Mooring Cover
- Full Enclosure (Side, Aft, Walk-through and Bow Curtains)
- Full Enclosure with Drop Down Curtain
- Snap-in Carpet
- Depth Gauge
- Trailerable Ratchet Cover
- Bert's Custom Tackle Packages (See Page 24 for Details)
- In-dash Flush Mounted Display
- Stainless Steel 3-step Boarding Ladder




STX 2050 • Shown with Optional Bert's Custom Tackle Package, Trolling Motor and Sonar Unit

THE TOURNAMENT CHAMPION.

STARCR

Designed with some of the top tournament anglers and professional guides in the country, Starcraft STX starts with our legendary Power-Trac Hull for exceptional performance and a smooth, dry ride in even the roughest water. Then we created a spacious interior layout designed for maximum versatility, with a raised front casting deck, a full walk-through windshield for all-weather comfort, and a deep cockpit for open water trolling. Finally, we added thoughtful appointments like twin oversized FreshCatch Pro livewells, a spacious in-floor locking rod compartment and even a high-pressure washdown system. For anglers who want versatility, high performance and pro tournament amenities, the choice is STX.





*Starcraft uses diurnal EPA certified tanks which may hold less than listed content by approximately 10%.



COLORS:

Sapphire Blue with Silver Stripe

Burgundy with Silver Stripe

Black with Silver Stripe







STANDARD FEATURES:

- Lifetime +6 Warranty
- 7-ply Pressure Treated Plywood Floor and Deck
- Hydraulic Tilt Steering
- High-pressure Washdown System
- Power-Trac Hull®
- Full Length Splash Pan
- Four Pro Style Wood-free Fishing Seats
- 54-inch, 36-gallon Large Aerated Stern Livewell with Baitwell and Oxygenator
- JENSEN MS3A Stereo with Bluetooth®
- Battery Charger
- Bow Bait Storage
- Bert's Custom Tackle Rod Tracks (Two Sets – 24" & 48")

POPULAR OPTIONS:

- Sonar Unit
- 12/24V Trolling Motor
- Captain's Chair Helm Seat
- Additional Pro Style Wood-free Fishing Seat
- Fuel/Water Separator
- Snap-on Mooring Cover
- Fisherman's Top
- Snap-in Carpet
- Full Enclosure (Side, Aft, Walk-through and Bow Curtains)
- Depth Gauge
- Pro Fisherman Wrap
- Trailerable Ratchet Cover
- In-dash Flush Mounted Display
- Bert's Custom Tackle Packages (See Page 24 for Details)
- Stainless Steel 3-step Boarding Ladder
- Kicker Engine Pre-rig

SUPERFISHERMAN

SUPERFISHERMAN 186 • Shown with Optional Trolling Motor and Sonar Uni

FISH HARD. PLAY HARD. REPEAT.

Wake up at dawn for that early topwater bite, and remind the bass who's boss. Grab the family for a refreshing swim or a ride on the tube, and perhaps an afternoon picnic on the sandbar. Enjoy an after-dinner cruise with the in-laws, then put the hurt on a couple of walleye as the sun goes down. That's just a typical day for Starcraft's Superfisherman, a versatile, comfortable family boat that's equally at home at the cottage or the weekend tournament. Its flexible layout, unmatched creature comforts and eye-popping performance ensure you'll enjoy more smiles per mile than any other boat on the lake.





*Starcraft uses diurnal EPA certified tanks which may hold less than listed content by approximately 10%.



COLORS:

Sapphire Blue with Silver Stripe

Burgundy with Silver Stripe

Black with Silver Stripe





STANDARD FEATURES:

- Lifetime +6 Warranty
- 7-ply Pressure Treated Floor and Deck
- In-floor Rod Storage
- Fuel, Speed, Tach and Volt Gauges
- JENSEN MS3A Stereo with Bluetooth®
- Courtesy Lights
- Power Point
- Three Pro Style Wood-free Fishing Seats
- Hydraulic Steering
- Power-Trac Hull®
- Two Flip-up Jump Seats
- Reinforced Gunwale Ring Deck

POPULAR OPTIONS:

- All-weather Package (See Page 24 for Details)
- Sonar Unit
- 12/24V Trolling Motor
- Battery Charger
- Bow Cushion Set
- Additional Pro Style Wood-free Fishing Seat
- Fuel/Water Separator
- Ski Tow
- Snap-on Mooring Cover
- Full Enclosure with Bow Cover (Side, Aft, Walk-through Curtains)
- Fisherman's Top
- Depth Gauge
- Stainless Steel 3-step Boarding Ladder
- Trailerable Ratchet Cover
- Bert's Custom Tackle Packages (See Page 24 for Details)
- In-dash Flush Mounted Display

RENEGADE

RENEGADE 168 SC • Shown with Optional Trolling Motor and Sonar Unit


TAKE NO **PRISONERS**.

T SH M STOR OF BUILDING THE STORE

It's like having a top-of-the-line tournament boat but without the top-of-the-line price tag. Starcraft Renegade puts pro features like twin FreshCatch livewells, a big raised bow casting deck, locking in-deck rod storage, additional top-loading rod storage and a pro-style console with plenty of space for electronics within reach of any angler. Choose from side console or dual console and enjoy a wide range of available upgrades like a flip-down stern bench seat or a stainless steel 3-step boarding ladder to customize Renegade exactly as you like.



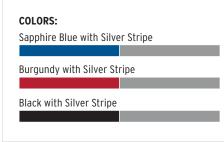




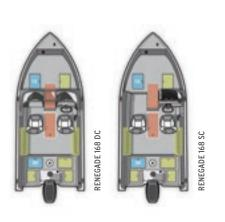
*Hydraulic steering is required for all 150HP and above

**Starcraft uses diurnal EPA certified tanks which may hold less than listed content by approximately 10%.













RENEGADE 168 DC • Shown with Optional Fisherman's Top and Rear Flip-down Bench Seat

STANDARD FEATURES:

- Lifetime +6 Warranty
- 7-ply Pressure Treated Floor and Deck
- Pro Style Wood-free Fishing Seats
- Two Pro Capacity Livewells (Bow: 15-gallon with Bait Bucket, Stern: 30-gallon)
- Fuel, Speed, Tach and Volt Gauges
- Lockable Center Rod Storage
- Lockable In-floor Storage
- Durable Vinyl Cockpits and Casting Platforms

POPULAR OPTIONS:

- Sonar Unit
- 12/24V Trolling Motor
- Battery Charger
- Additional Pro Style Wood-free Fishing Sea
- Stainless Steel 3-step Boarding Ladder
- Trailerable Ratchet Cover
- Snap-on Mooring Cover
- Snap-in Carpet
- Fisherman's Top
- Full Enclosure with Bow Cover (Side, Aft, Drop, Walk-thru Curtains) (DC Only)
- JENSEN MS3A Stereo with Bluetoo
- Rear Flip-down Bench Seat



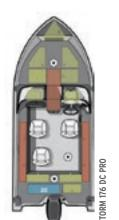


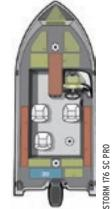


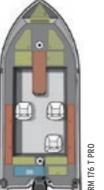
STORM 166 SC • Shown with Optional Trolling Motor and Sonar Unit

COMPROMISE NOT INCLUDED.

Starcraft Storm takes the best of our top-of-the-line models and packs it into a more compact footprint that's easy to trailer and even easier to afford. Storm offers pro-level features like a deep cockpit, plenty of freeboard, a huge raised bow deck, C-Zone Digitial System and ample rod storage, plus our proven Vertex Performance Strake[™] (VPS) Hull.









	Max HP*	Fuel Capacity (gal.)**	Length Overall	Beam	Dry Weight (Ibs)	Max Capacity (Ibs)	Capacity (Persons / Ibs)	Inside Depth	Seats	Depth	Transom Height (Engine)	Bottom Gauge	Side Gauge	Deadrise (Deg. at transom)	
Storm 176 DC PR0	115	24	17'8"	88"	1183	1425	5 / 700	23"	3	34"	20"	.100"	.070"	12°	
Storm 176 SC PRO	115	24	17'8"	88"	1111	1425	5 / 700	23"	3	34"	20"	.100"	.070"	12°	_
Storm 176 T PRO	75	24	17'8"	88"	1051	1425	5 / 700	23"	3	34"	20"	.100"	.070"	12°	
Storm 176 DC	115	24	17'8"	88"	1183	1425	5 / 700	23"	3	34"	20"	.100"	.070"	12°	_
Storm 176 SC	115	24	17'8"	88"	1111	1425	5 / 700	23"	3	34"	20"	.100"	.070"	12°	
Storm 176 T	75	24	17'8"	88"	1051	1425	5 / 700	23"	3	34"	20"	.100"	.070"	12°	_
Storm 166 DC PRO	90	24	16'5"	88"	1094	1220	5 / 610	22"	2	34"	20"	.080"	.060"	12°	
Storm 166 SC PRO	90	24	16'5"	88"	1022	1220	5 / 610	22"	2	34"	20"	.080"	.060"	12°	_
Storm 166 T PRO	70	24	16'5"	88"	962	1220	5 / 610	22"	2	34"	20"	.080"	.060"	12°	
Storm 166 DC	90	24	16'5"	88"	1094	1220	5 / 610	22"	2	34"	20"	.080"	.060"	12°	_
Storm 166 SC	90	24	16'5"	88"	1022	1220	5 / 610	22"	2	34"	20"	.080"	.060"	12°	
Storm 166 T	70	24	16'5"	88"	962	1220	5 / 610	22"	2	34"	20"	.080"	.060"	12°	_

*Hydraulic steering is required for all 150HP and above.

**Starcraft uses diurnal EPA certified tanks which may hold less than listed content by approximately 10%.







STERN LIVEWELL



STANDARD FEATURES:

- Lifetime +6 Warranty
- 7-ply Pressure Treated Floor and Deck
- Pro Style Wood-free Fishing Seats
- 20-gallon Aerated Livewell
- Under Console Storage
- Center Rod Storage for 7' Rods (Pro Models Only)
- Port and Starboard Top-loading Rod Storage for 8' Rods
- Extreme Tilt Steering
- Fuel, Speed, Tach and Volt Gauges
- Integrated Gunnel Track System (IGTS)
- Vertex Performance Strake™ (VPS) Hull
- C-Zone Digital System
- Toe Holds

POPULAR OPTIONS:

- Sonar Unit
- SeaStar™ Hydraulic Steering
- 12/24V Trolling Motor
- 3-bank Battery Charger
- Additional Pro Style Wood-free Fishing Seat
- Snap-on Mooring Cover
- Full Enclosure with Bow Cover (Side, Aft, Walk-through Curtains; Requires Fisherman's Top)
- Fisherman's Top
- Depth Gauge
- Trim Gauge
- Power Pedestal
- JENSEN Stereo with Bluetooth®
- Swim Platform with Stainless 3-step Boarding Ladder
- Bert's Custom Tackle Packages (See Page 24 for Details)

TORM 166 T

STEALTH

STEALTH 166 T • Shown with Optional Trolling Motor and Sonar Unit

ANY WAY YOU WANT IT.

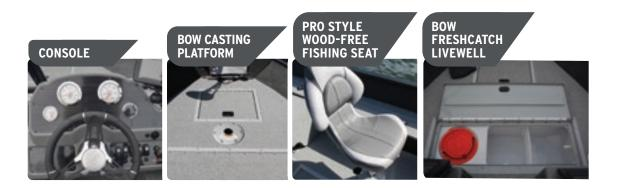
There's no reason to miss out on the fun when Starcraft's Stealth makes it so easy to get out on the water. Choose from side console, dual console or tiller floorplans—they all come with a full load of standard features including a roomy 25-gallon FreshCatch livewell, two wood-free pro style fishing seats, in-floor storage and even our Integrated Gunnel Track System (IGTS) that lets you mount accessories anywhere. Stealth proves that having a smaller boat doesn't mean doing without.

STARCRAF

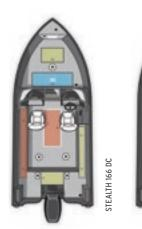


	Max HP	Fuel Capacity (gal.)*	Length Overall	Beam	Dry Weight (Ibs)	Max Capacity (Ibs)	Capacity (Persons / Ibs)	Inside Depth	Seats	Depth	Transom Height (Engine)	Bottom Gauge	Side Gauge	Deadrise (Deg. at transom)	LIFE	TIM
Stealth 166 DC	90	12	15'10"	85"	965	1625	6 / 900	21"	2	31"	20"	.080"	.080"	10°		
Stealth 166 SC	90	12	15'10"	85"	965	1625	6 / 900	21"	2	31"	20"	.080"	.080"	10°		
Stealth 166 T	60	12	15'10"	85"	965	1625	6 / 900	21"	2	31"	20"	.080"	.080"	10°		

*Starcraft uses diurnal EPA certified tanks which may hold less than listed content by approximately 10%.



COLORS:	
Sapphire Blue with Silve	er Stripe
Burgundy with Silver St	ripe
Black with Silver Stripe	







STEALTH 166





STANDARD FEATURES:

- Lifetime +6 Warranty
- 7-ply Pressure Treated Floor and Deck
- Two Pro Style Wood-free Fishing Seats
- 30-gallon Aerated Bow Livewell
- Speed, Tach and Volt Gauges
- Under Console Storage
- In-floor Rod Storage (Holds 8 Rods)
- Durable Vinyl Cockpits and Casting Platforms
- Integrated Gunnel Track System (IGTS)
- 11-gallon Portable Fuel Tank

POPULAR OPTIONS:

- Sonar Unit
- 12/24V Trolling Motor
- Battery Charger
- Additional Pro Style Wood-free Fishing Seat
- Convertible Rear Bench
- Stainless Steel 3-step Boarding Ladder
- Snap-on Mooring Cover
- Trailerable Ratchet Cover
- Fisherman's Top
- Full Enclosure with Bow Cover (Side, Aft, Drop, Walk-thru Curtains) (N/A on SC & T)
- Snap-in Carpet
- Depth Gauge (N/A on T)
- JENSEN MS3A Stereo with Bluetooth®







PATRIOT 16 SC

PATRIOT 16 TL

PATRIOT 14 TL

• Snap-on Mooring Cover

POPULAR OPTIONS: • Trolling Motor

STANDARD FEATURES: • Lifetime +6 Warranty

• 7-ply Pressure Treated Floor and Deck

• Two Wood-free Fishing Seats • Lockable Rod Storage

• Durable Vinyl Cockpits and Casting Platforms

- Additional Fishing Seat
- Power Pedestal
- Seat Slider
- Sonar Unit

PATRIOT 16 SC • Shown with Optional Trolling Motor a d Sonar Unit

				1			TIME			in.				
	Max HP	Fuel Capacity (gal.)*	Length Overall	Beam	Dry Weight (Ibs)	Max Capacity (Ibs)	Capacity (Persons / Ibs)	Inside Depth	Seats	Depth	Transom Height (Engine)	Bottom Gauge	Side Gauge	Deadrise (Deg. at transom)
Patriot 16 DLX SC	60	PORT	16'2"	78"	845	1200	5 / 680	25"	2	33"	20"	.080"	.070"	7°
Patriot 16 DLX TL	60	PORT	16'2"	78"	845	1200	5 / 680	25"	2	33"	20"	.080"	.070"	7°
Patriot 16 SC	60	PORT	16'4''	78"	685	1215	5 / 670	20.5"	2	23"	20"	.080"	.060"	7°
Patriot 16 TL	40	PORT	16'4''	78"	685	1215	5 / 670	20.5"	2	23"	20"	.080"	.060"	7°
Patriot 14 TL	40	PORT	14'8''	77"	540	1100	4 / 555	20.5"	2	23"	20"	.080"	.060"	7°

*Starcraft uses diurnal EPA certified tanks which may hold less than listed content by approximately 10%.

PATRIOT 16 DLX SC Shown with Optional Trolling Motor and Son



22 I STARCRAFTMARINE.COM

DELUXE CONSOLE (SHOWN W/ OPTIONAL SONAR UNIT. DLX SC ONLY)







FULL SPLASH PAN



COLORS: White

FREEDOM

STANDARD FEATURES

- 7-ply Pressure Treated Floor and Deck
- Two Wood-free Fishing Seats
- Durable Vinyl Cockpits and Casting Platforms
- Port Livewell
- Lifetime +6 Warranty

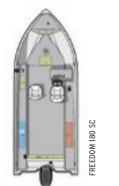
POPULAR OPTIONS

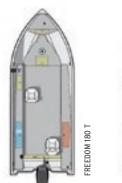
- Trolling Motor
- Snap-on Mooring Cover
- Additional Fishing Seat
- Power Pedestal
- Seat Slider

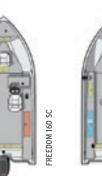
FREEDOM 180 SC • Shown with optional trolling motor and sonar unit

	Max HP	Fuel Capacity (gal.)*	Length Overall	Beam	Dry Weight (Ibs)	Capacity (Persons / Ibs)	Inside Depth	Seats	Depth	Transom Height (Engine)	Bottom Gauge	Side Gauge	Deadrise (Deg. at transom)	
Freedom 180 SC	125	17	18'10''	89"	1055	6 / 900	22"	2	35"	20"	.100"	.080"	7°	
Freedom 180 T	90	17	18'10"	89"	1005	6 / 900	22"	2	35"	20"	.100"	.080"	7°	
Freedom 160 SC	90	17	16'10''	89"	975	6 / 900	22"	2	35"	20"	.100"	.080"	7°	
Freedom 160 T	75	17	16'10''	89"	925	6 / 900	22"	2	35"	20"	.100"	.080"	7°	

*Starcraft uses diurnal EPA certified tanks which may hold less than listed content by approximately 10%.







FREEDOM 160 T







DELUXE CONSOLE (160 SC)





FEATURES & OPTIONS



AVAILABLE PACKAGES

ALL-WEATHER PACKAGE:

- Snap-on Mooring Cover
- Snap-in Carpet
- Fisherman's Top

POWER PACKAGE:

- Sonar Unit
- Trolling Motor
- Quick Disconnect 24

Bert's ustom lackle

BERT'S CUSTOM TACKLE

STARTER CRADLE PACKAGE: • Two 2" Riser/Cradles

- Two 6" Riser/Cradles

ANGLER TUBE PACKAGE:

- Tool Holder
- Cup Holder
- Four Tube Rod Holders

BERT'S CUSTOM TACKLE ANGLER CRADLE PACKAGE:

- Tool Holder
- Cup Holder
- Two 2" Riser/Cradles
- Two 6" Riser/Cradles
- Two 10" Riser/Cradles

PRO PACKAGE:

- Tool Holder
- Cup Holder
- Two Rod Trees

INTERIOR

- Depth Gauge
- Trim Gauge
- In-dash GPS/Fish Finder
- Snap-in Carpet
- On-board Battery Charger
- AM/FM Stereo
- Yarblow Ventilation System (Renegade 178 & 188 Only)

PREMIUM STEERING

Ask your dealer how you can optimize your boat's steering with premium steering options.

EXTERIOR

- Ski Pylon
- 3-step Boarding Ladder
- Convertible Rear Bench Seat (Stealth Only)

SEATING

- Low Back Helm Chair (Standard in Fishmaster)
- Captain's Seat
- Bow Cushions
- Additional Pro Style Wood-free Fishing Seat
- Power Pedestal

FISHING

- Side Deck Mounted Aluminum Tracks with Plastic Step Pads
- Bow-mounted Trolling Motor
- C-Zone Digital Wiring System
- Dual Shifters

CANVAS

- Full Enclosure With Drop Down Curtain (Fishmaster Only)
- Full Enclosure
- Snap-on Mooring Cover
- Trailerable Ratchet Cover


- **BERT'S CUSTOM TACKLE**
- Two Rod Holder Tubes
- Two 2" Riser/Cradles
- Two 6" Riser/Cradles
- Two 10" Riser/Cradles



16' SF DLX 16'4" 70" 31" 22" 63" 20" 480 5 640 40 N/A Black .070" .060" 14' SF DLX 14'5" 68" 30" 22" 60" 20"/15" 425 4 550 30 N/A Black .070" .060" 16' SF DLX 16'4" 70" 29" 20" 56" 20"/15" 425 4 550 30 N/A Black .070" .060" 16' SF DLX 16'4" 70" 29" 20" 56" 20"/15" 425 4 550 30 N/A Black .070" .060" 14' SF DLX 14'5" 68" 30" 30" 60" 20"/15" 245 4 465 30 N/A Black .070" .060" 14' SF SPLIT SEAT 14'5" 68" 30" 30" 60" 20"/15" 245 4 550 30 N/A Black <th>.064" .064"</th>	.064" .064"
16' SF 16'4" 70" 29" 20" 56" 20" 480 5 610 30 N/A Black 100" .060" 14' SF 14'5" 68" 30" 30" 60" 20" / 15" 245 4 465 30 N/A Black .070" .060" 14' SF SPLIT SEAT 14'5" 68" 30" 30" 60" 20" / 15" 245 4 465 30 N/A Black .070" .060" 14' SF SPLIT SEAT 14'5" 68" 30" 30" 60" 20" / 15" 245 4 550 30 N/A Black .070" .060" 14' SF 13'10" 59" 20" 20" 15" 130 4 465 15 N/A White .050" .050" 12' SL 11'9" 56" 20" 20" 15" 112 3 395 10 N/A White .050" .050"	.064"
14'SF 68" 30" 30" 60" 20" / 15" 245 4 465 30 N/A Black .070" .060" 14' SF SPLIT SEAT 14'5" 68" 30" 30" 60" 20" / 15" 245 4 550 30 N/A Black .070" .060" 14' SF SPLIT SEAT 13'10" 59" 20" 20" 15" 130 4 465 15 N/A Black .070" .060" 14' SL 13'10" 59" 20" 20" 15" 130 4 465 15 N/A White .050" .050" 12' SL 11'9" 56" 20" 20" 15" 112 3 395 10 N/A White .050" .050"	
14' SF SPLIT SEAT 14'5" 68" 30" 30" 60" 20" / 15" 245 4 550 30 N/A Black .070" .060" 14' SL 13'10" 59" 20" 20" 50" 15" 130 4 465 15 N/A White .050" .050" 12' SL 11'9" 56" 20" 50" 15" 112 3 395 10 N/A White .050" .050"	.064"
14' SL 13'10" 59" 20" 20" 50" 15" 130 4 465 15 N/A White .050" .050" 12' SL 11'9" 56" 20" 20" 50" 15" 112 3 395 10 N/A White .050" .050"	.064"
12' SL 11'9" 56" 20" 20" 50" 15" 112 3 395 10 N/A White .050" .050"	.064"
	.050"
	.050"
15' ALASKAN TL SPLIT SEAT DLX 14'11" 68" 27" 21" 59" 20" 340 5 670 30 N/A Gray .070" .060"	.064"
15' ALASKAN TS SPLIT SEAT DLX 14'11" 68" 27" 21" 59" 15" 330 4 550 30 N/A Gray .070" .060"	.064"
13' ALASKAN TL SPLIT SEAT DLX 12'11" 66" 26" 20" 56" 20" 190 3 325 25 N/A Gray .064" .060"	.064"
13' ALASKAN TS SPLIT SEAT DLX 12'11" 66" 26" 20" 56" 15" 190 3 325 25 N/A Gray .064" .060"	.064"
1648 JON 16'0" 72" 22" 22" 71" 20" / 15" 295 4 555 35 N/A Olive .080" .080"	.072"
1448 JON 14'0" 72" 22" 22" 71" 20"/15" 260 3 400 25 N/A 0live .080" .080"	.072"
1436 JON 14'0" 57" 18" 18" 56" 15" 185 3 395 20 N/A Olive .080" .080"	.064"
1232 JON 12'0" 51" 16" 16" 50" 15" 120 2 250 6 N/A Olive	.050"
1032 JON 10'0" 51" 16" 16" 50" 15" 100 2 250 3 N/A 0live	.050"

Specifications are U.S. Coast Guard-approved and may vary by country.

*Starcraft uses diurnal EPA certified tanks which may hold less than listed content by approximately 10%.





STANDARDS & OPTIONS

	DELTA 188 DC PRO	DELTA 188 SC PRO	DELTA 188 DC	DELTA 188 FXS	DELTA 188 T	DELTA 178 DC PRO	DELTA 178 SC PRO	DELTA 178 DC	DELTA 178 FXS	FISHMASTER 210 DC	FISHMASTER 196 DC	STX 2050	SUPERFISHERMAN 186 DC	RENEGADE 168 DC	RENEGADE 168 SC	STORM 176 DC PRO	STORM 176 SC PRO	STORM 176 T PRO	STORM 176 DC	STORM 176 SC	STORM 176 T	STORM 166 DC PRO	STORM 166 SC PRO	STORM 166 T PRO	STORM 166 DC	STORM 166 SC	STORM 166 T	STEALTH 166 DC	STEALTH 166 SC	STEALTH 166 TL	PATRIOT 16 DLX SC	PATRIOT 16 DLX TL	PATRIOT 16 SC	PATRIOT 16 TL	PATRIOT 14 TL
HULL CONSTRUCTION																																			
Limited Lifetime Deck Warranty	c	c	c	c	c	c	2	c	c	c	S	c	c	2	c	c	c	2	c	2	2	c	c	c	2	c	c	c	c	c	2	c	c	2	c
,	S S	S S	S S	S S	S S	S S	S S	S S	S S	S	S	S	S S	S S	S S	S S	S S	S S	S S	S S	S S	S S	S S	S S	S S	S S	S S	S S	S S	S S	S S	S S	S S	S S	S S
Lifetime Warranty on Riveted Seams Power-Trac Hull®	•	•	•	•	•	•	•	•	•	S	S	S	S	S	S	•	•	•	•	•	•	•		•	•	•	•	S	S	S	•	•	•	•	•
VPS Hull	S	S	S	S	S	S	S	S	S	3	3	3	J	5	3	S	S	S	S	S	S	S	S	S	S	S	S	5	J	3	•				•
Torsion Beam Construction	•	•	•	•	•	•	•	•	•	S	S	S	S	S	S	•	•	•	•	•	•	•	•	•	•	•	•	S	S	S					
Double-Riveted											5	5																5	5	5					_
Chine & Transom Seams	S	S	S	S	S	S	S	S	S	S	S	S	S	S	S	S	S	S	S	S	S	S	S	S	S	S	S	S	S	S	S	S	S	S	S
7-ply Pressure Treated Floor	S	S	S	S	S	S	S	S	S	S	S	S	S	S	S	S	S	S	S	S	S	S	S	S	S	S	S	S	S	S	S	S	S	S	S
FLOORING																																			
6-Year Carpet Warranty	c	c	c	c		c	c	c	c	c	c	c	c	c	c	c	c	c	c	c	c	c	c	c	c	c	c	c	c	c					
Vinyl Floor Covering	S S	S	S S	S S	S	S S	S S	S S	S S	S S	S S	S S	S S	S S	S S	S S	S S	S	S S	S S	S S	S S	S S	S S	S	S S	S S	S	S	S S	S	S	S	S	S
villyr roor covering	3	3	3	3	3	3	3	3	3	3	3	3	3	3	3	3	3	3	3	3	3	3	3	3	3	3	3	3	3	3	3	3	3	3	3
COCKPIT																																			
Deluxe Movable Pedestal Seats (Qty.)	3	3	3	3	3	3	3	3	3	4	4	4	3	2	2	3	3	3	3	3	3	2	2	2	2	2	2	2	2	1	2	2	2	2	2
Helm Seat Slider	S	S	S	S	•	S	S	S	S	S	S	S	S	S	S	S	S	S	S	S	S	S	S	S	S	S	S	S	S	•	•	•	•	•	•
3-step Boarding Ladder	0	0	0	0	0	0	0	0	0	•	•	0	0	0	0	0	0	0	0	0	0	0	0	0	0	0	0	0	0	0	•	•	•	•	•
Power Pedestals	0	0	0	0	•	0	0	0	0	S	S	S	0	0	0	0	0	0	0	0	0	0	0	0	0	0	0	•	•	•	0	0	0	0	0
Aluminum Tracks with Plastic Step Pads	·	•	·	·	·	•	•	•	•	S	S	S	0	•	•	·	•	·	·	•	•	·	·	·	•	·	•	•	·	·	•	•	·	•	•
Integrated Gunnel Track System	S	S	S	S	S	S	S	S	S	·	·	N/A	·	·	·	S	S	S	S	S	S	S	S	S	S	S	S	S	S	S	·	·	·	·	·
CONSOLE/DASH																																			
Fuel Gauge	S	S	S	S	S	S	S	S	S	S	S	S	S	S	S	S	S	S	S	S	S	S	S	S	S	S	S	S	S	•	•	•	•	•	•
Speedometer	S	S	S	S	•	S	S	S	S		S	S	S	S	S	S	S	S	S	S	S	S	S	S	S	S	S	S	S	•	•	•	•	•	•
Tach	S	S	S	S	•	S	S	S	S	S	S	S	S	S	S	S	S	S	S	S	S	S	S	S	S	S	S	S	S	•	•	•	•	•	•
Voltmeter	S	S	S	S	•	S	S	S	S	S	S	S	S	S	S	S	S	S	S	S	S	S	S	S	S	S	S	0	0	•	•	·	•	•	•
AM/FM Stereo with J-Port for MP3 Player	S	S	S	S	0	S	S	S	S	S	S	S	S	0	0	0	0	0	0	0	0	0	0	0	0	0	0	0	0	•			•		
Sonar Unit	0	0	0	0	0	0	0	0	0	0	0	0	0	0	0	0	0	0	0	0	0	0	0	0	0	0	0	0	0	0	S	S	S	S	S
Dual Shifters	0	0	0	0	•	0	0	0	0	0	0	0	0	•	•	0	0	0	0	0	0	0	0	0	0	0	0	•	•	•	•	•	•	•	•
Depth Gauge	0	0	0	0	•	0	0	0	0	0	0	0	0	0	0	0	0	0	0	0	0	0	0	0	0	0	0	0	0	0	•	•	•	•	•
Trim Gauge	0	0	0	0	•	0	0	0	0	0	0	0	0	0	0	0	0	0	0	0	0	0	0	0	0	0	0	0	0	0	•	•	•	•	•
GPS/Fish Finder	0	0	0	0	0	0	0	0	0	0	0	0	0	0	0	0	0	0	0	0	0	0	0	0	0	0	0	0	0	0	0	0	0	0	0
SEATING																																			
Low Back Helm Chair	•	•	•	•	•	•	•	•	•	S	S	•	•	•	•	•	•	•	•	•	•	•	•	•	•	•	•	•	·	•	•	•	•	•	•
Additional Seat	0	0	0	0	0	0	0	0	0	0	0	0	0	0	0	0	0	0	0	0	0	0	0	0	0	0	0	0	0	0	0	0	0	0	0
LIVEWELL																																			
Stern Livewell (Gal.)	30	30	24	24	30	30	30	24	24			36	28	30	30	20	20	20	20	20	20	20	20	20	20	20	20								
Bow Livewell (Gal.)	15	15	15	15	15	15	15	15	15	41	41	•	18	15	15	•	•	•	•	•	•	•	•	•	•	•	•	30	30	30	21	21	21	21	21
Aerated Baitwell		S	S	S	•	S	S	S	S	•		S	•	•		•	•	•	•	•	•	•	•	•	•	•	•		•	•	•		•		•

E

STANDARDS & OPTIONS

	DELTA 188 DC PRO	DELTA 188 SC PRO	DELTA 188 DC	DELTA 188 FXS	DELTA 188 T	DELTA 178 DC PRO	DELTA 178 SC PRO	DELTA 178 DC	DELTA 178 FXS	FISHMASTER 210 DC	FISHMASTER 196 DC	STX 2050	SUPERFISHERMAN 186 DC	RENEGADE 168 DC	RENEGADE 168 SC	STORM 176 DC PRO	STORM 176 SC PRO	STORM 176 T PRO	STORM 176 DC	STORM 176 SC	STORM 176 T	STORM 166 DC PRO	STORM 166 SC PRO	STORM 166 T PRO	STORM 166 DC	STORM 166 SC	STORM 166 T	STEALTH 166 DC	STEALTH 166 SC	STEALTH 166 TL	PATRIOT 16 DLX SC	PATRIOT 16 DLX TL	PATRIOT 16 SC	PATRIOT 16 TL	PATRIOT 14 TL
ELECTRICAL																																			
Courtesy Lights	S	S	S	S	•	S	S	S	S	S	S	S	S		•	S	S	S	S	S	S	S	S	S	S	S	S	•	•	•	•	•			•
Power Point	S	S	S	S	•	S	S	S	S	S	S	S	S	S	S	S	S	S	S	S	S	S	S	S	S	S	S	S	S	•	•	•	•	•	•
Circuit Breakers	S	S	S	S	S	S	S	S	S	S	S	S	S	S	S	S	S	S	S	S	S	S	S	S	S	S	S	S	S	S	•	•	•	•	•
Trolling Motor Plug	S	S	S	S	S	S	S	S	S	S	S	S	S	S	S	S	S	S	S	S	S	S	S	S	S	S	S	S	S	S	S	S	S	S	S
On-board Battery Charger	S	S	S	S	0	S	S	S	S	0	0	0	0	0	0	0	0	0	0	0	0	0	0	0	0	0	0	0	0	0	•	•	•	•	•
MECHANICAL Hydraulic Steering Washdown System	S •	S •	S •	S •	•	0	0	0	0	S S	S S	S S	S •	•	•	0	0	•	0	0	•	•	•	•	•	•	•	•	•	•	•	•	•	•	•
MISCELLANEOUS																																			
Cleats	•	•	•	•	•	•	•	•	•	S	S	•	S	S	S	•	•	•	•	•	•	•	•	•	•	•	•	S	S	S	•	•	•	•	•
Pull-up Cleats	S	S	S	S	S	S	S	S	S	•	•	S	•	•	•	S	S	S	S	S	S	S	S	S	S	S	S	•	•	•	•	•	•	•	•
Navigation Lights	S	S	S	S	S	S	S	S	S	S	S	S	S	S	S	S	S	S	S	S	S	S	S	S	S	S	S	S	S	S	S	S	S	S	S
Twice Baked Urethane Paint	S	S	S	S	S	S	S	S	S	S	S	S	S	S	S	S	S	S	S	S	S	S	S	S	S	S	S	S	S	S	S	S	S	S	S
Bow Cushions	•	·	•	S	•	•	•	•	S	·	•	•	0	•	•	•	•	•	•	•	•	•	•	•	•	·	•	•	•	·	•	·	•	•	•
Ski Pylon/Tow	•	•	0	0	•	•	•	0	0	•	•	•	0	•	•	•	•	•	•	•	•	•	•	•	•	•	•	•	•	•	•	•	•	•	•
Bow-mounted Trolling Motor	0	0	0	0	0	0	0	0	0	0	0	0	0	0	0	0	0	0	0	0	0	0	0	0	0	0	0	0	0	0	0	0	0	0	0
CANVAS																																			
Bow Tonneau Cover	0	0	0	0	•	0	0	0	0	0	0	0	0	0	•	0	•	•	0	•	•	0	•	•	0	•	•	0	•	•	•	•	•	•	•
Side Curtains	0	0	0	0	•	0	0	0	0	0	0	0	0	0	•	0	·	•	0	·	•	0	•	•	0	•	•	0	•	•	•	•	•	•	•
Aft Curtains	0	0	0	0	•	0	0	0	0	0	0	0	0	0	•	0	•	·	0	•	·	0	•	•	0	•	•	0	•	•	•	•	•	•	·
Walk-through Curtains	0	0	0	0	•	0	0	0	0	0	0	0	0	0	•	0	•	•	0	•	•	0	•	•	0	•	•	0	•	•	•	•	•	•	•
Drop Curtain	0	0	0	0	·	0	0	0	0	0	0	0	0	•	•	0	•	•	0	•	•	0	•	·	0	·	•	•	•	·	·	·	•	•	•
Trailerable Ratchet Cover	0	0	0	0	0	0	0	0	0	0	0	0	0	0	0	0	0	0	0	0	0	0	0	0	0	0	0	0	0	0	•	·	•	•	•
Fisherman's Top	0	0	0	0	•	0	0	0	0	S	S	0	0	0	•	0	•	•	0	•	•	0	•	•	0	•	•	0	•	•	•	•	•	•	•
Full Enclosure	0	0	0	0	·	0	0	0	0	0	0	0	0	0	·	0	·	·	0	·	·	0	·	·	0	·	·	0	·	·	·	·	•	•	•
Snap-on Mooring Cover	0	0	0	0	0	0	0	0	0	0	0	0	0	0	0	0	0	0	0	0	0	0	0	0	0	0	0	0	0	0	0	0	0	0	0

S = STANDARD O = OPTION • = NOT AVAILABLE ON THIS MODEL



FOR THE LATEST NEWS, MODEL UPDATES AND OTHER INFORMATION, PLEASE VISIT STARCRAFTMARINE.COM. TO TALK TO THE DEALER NEAREST YOU, DIAL 1-866-772-4538.

Connects directly to dealer. Please call during business hours.

STARCRAFT PROUDLY OFFERS:



In the interest of continually developing the finest products possible, Starcraft reserves the right to change products and specifications without notice. All representations in this catalog are believed to be correct at the time of publication. Some optional equipment may be shown in some photographs. Some models may not be available outside the United States.

Overheads are not drawn to scale. © 2021 Starcraft Marine Printed in U.S.A. 12/20



STARCRAFT MARINE | P.O. BOX 65 | 68143 CLUNETTE STREET | NEW PARIS, IN 46553

FIND US ON:

