









# Four generations of family **PRIDE**, go into every boat we build.

Starcraft fiberglass sport boats are all about giving you the freedom to define your experience on the water. Whether you love exhilarating cruises and watersports or spacious comfort at your favorite sand bar, there's a Starcraft to fit you — and your wallet. For over a century, the Starcraft name has been synonymous with boating innovation, and with four distinct hull contours, this year's lineup is no exception. It takes a heritage of pride and excellence to build best-in-class sport boats year after year. So from our family to yours, welcome aboard.

With four generations of **HERITAGE** and a loyal network of employees and dealers, you know we'll be here for generations to come.











## CHOICES

### Leading the way with technology, comfort and CHOICE.

Every Starcraft sport boat is built on our three pillars of a better experience: advanced technology, luxurious comfort, and more choices to help you customize your boat and make it your own. Technology, comfort and choice — dedicated to giving you great days on the water.

FCHNOI OGY



With our focus on continuous innovation, Starcraft incorporates sophisticated, real-world technologies into superior fiberglass sport boat designs, outstanding features and quality-focused manufacturing processes.

- Modified Dihedral Cat Hull with a deep vee hull and side sponsons that slice through the water, increase stability when anchored and provide for a larger bow area
- New extended swim platform with the watersport-friendly Armstrong ladder design
- LED lighted interiors, including lighted cupholders and speakers and underwater lighting
- Bluetooth stereo for the ultimate in boating entertainment

COMFORT



Everything about a Starcraft sport boat is designed for maximum comfort and convenience. Our floorplans are spacious, flexible and provide something for everyone. Plus, our furniture is far from ordinary boat seating – our plush, overstuffed loungers create a luxurious living room on the water.

- Premium comfort with top-of-the-line loungers, sundecks and helm chairs
- Unique family fun seat is ideal for helping kids get ready for watersports and a great place for watching them swim when anchored
- Deeper interiors for Increased safety and comfort for the whole family

CHOICE



Virtually every aspect of a Starcraft sport boat gives you the ability to customize your experience. From our wide range of innovative floorplans, to great options and packages, to flooring and colors – it's all about freedom of choice.

- Premium Packages and Sport Packages take your Starcraft to the next level
- Wide color selection available on every model pick the one that fits your style (for all of your color options, see pages 24-25)

#### Every **DETAIL** sets us apart.

Starcraft fiberglass boats are painstakingly constructed to the most exacting standards. Learn more about the elements that add up to industry-leading quality.

- » Integrated stringer system provides unmatched strength and durability. All components are encapsulated in fiberglass, and on all OB models the stringers are completely composite.
- Blister-guard barrier protects your boat from the elements and prevents gel coat blistering.
- » Ten coats of wax are applied to the molds for consistent part quality. Layered 24-ounce woven roving power weave fiberglass mat is used with a 6-inch overlap between the hull and deck for enhanced strength and a tight fit. Next is the application of 22 mils of high luster gel coat and, finally, each hull is inspected and weighed for consistency.



- 24 oz. Power Weave Mat
- » 60 mils of Fiberglass Mat
- » 2 mils Coremat
- » 18 oz. Bi-Axial Fiberglass
- » Blister-Guard Barrier Coat





- A ROOMY WALK-IN BOW: Provides comfy, spacious seating for four. Plus, it easily converts into loungers with reclining backrests for the ultimate in relaxation.
- **B DRIVER'S CONSOLE**: Luxuriously appointed helm station with ergonomically designed dash and helm seat.
- **C CLEAR VIEW SAFETY GLASS WINDSHIELD: Stylish** design keeps passengers dry and safe.
- D 35 OZ. VINYL UPHOLSTERY: Comfortable and strong, the upholstery features self-draining foam for lasting durability.
- E SURE STEP SAFETY PLATFORMS: Wide, secure swim platforms, both front and aft, feature deepwater ladders for safety and convenience.
- F UNITIZED 2-PIECE HULL: Top and hull are screwed and bonded together, creating the added strength needed to secure your lifetime hull warranty.

# PERFORMANCE OPTIONS



#### Choose your **EXCITEMENT**.

With four distinct hull contours, Starcraft delivers unbeatable performance that's designed to the very best experiences, no matter how you spend time on the water. Take a few moments to learn more before choosing the Starcraft model that's right for you.



MODIFIED DIHEDRAL CAT HULL features a deep vee hull with side sponsons that slice through the water, increase stability when anchored and provide for a larger bow area.



**STAR STEP HULL** incorporates a cutaway design with a longer running surface that delivers faster planing, less bow rise and better performance with lower horsepower.



MODIFIED DIHEDRAL VEE HULL virtually eliminates rough ride and rocking motion, while air injection vents provide the smoothest, driest and most stable ride in its class.



RUNABOUT REVERSE CHINE HULL pushes water down and away from the boat, providing first-class performance with impressive acceleration and cornering.







## STARCRAFT SPORT SERIES









#### CROSSOVER I/O

The SCX I/O Crossover is engineered to excite. With jaw-dropping performance, head-turning style and impressive space, it's a thrilling way to enjoy the water.

#### STAR STEP » DECKBOAT

Top-notch performance, luxurious seating, an oversized swim platform and clean, contemporary styling make the Star Step the boat of your dreams.

#### LIMITED I/O

Whether you crave performance, comfort or fun, the Limited I/O has it all. It's over-the-top fun without the out-of-reach price tag.

#### **CROSSOVER OB**

» CROSSOVER

The SCX Outboard Crossover is destined to impress with plush seating, sport performance, an impressive cockpit and impeccable style. From stern to bow, it has all the bells and whistles.







#### **COASTAL OB**

» DECKBOAT

The smooth ride of the spacious Coastal OB deckboat lets you enjoy the open water. You'll make the most of every minute.

**LIMITED OB** 

» DECKBOAT

Whether you're dropping anchor, dropping the throttle or dropping a line in the water, the open floor plan offers something for everyone.

#### LIMITED I/O

» RUNABOUT

With rear-entry floor plans and oversized swim decks, the Limited I/O lets you discover more fun, no matter what the day holds.

# SCX I/O CROSSOVER

Remote Touch Pad

Underwater Lighting

· Transom Shower

shown with LS and Sport Package

#### LS PACKAGE INCLUDES:

- Snap-In Carpet
- Lighted Cup Holders
- LED Lighted Speakers
- · Two Rear-Facing Speakers

#### SPORT PACKAGE INCLUDES:

- · Black Windshield Frame
- Board Racks · Wake Tower Mirror
- Black Dash Gray Interior
- · Snap-In Carpet
- Black Wake Tower w/ Speakers
   Sport Graphic/Color Package















#### **OTHER AVAILABLE PACKAGE**

#### SUPER SPORT PACKAGE INCLUDES:

- Sport Package
- Underwater Lights
- Aft Facing Speakers w/ Amp
- Lighted Speakers
- Exterior Accented Lights
- Silver Windshield · Silver Wake Tower
- · Black or Gray Bimini
- · Blue or Green Interior Accents

SEE PAGE 22 FOR ALL PACKAGE DETAILS.

## Leave ORDINARY in your wake.

Starcraft's SCX I/O leaves ordinary in its wake with fluid, dynamic styling and jaw-dropping performance. With the interior space of a deckboat and the performance of a runabout, this "crossover" is in a class by itself, accommodating up to 430 hp and featuring the exclusive Modified Dihedral Cat Hull for effortless handling. With seating for up to 13, the SCX I/O lets you get the party started with a large, open bow, an oversized swim platform, and a fully loaded console.

- A CONSOLE: Feel the control of a fully loaded console with gauges for monitoring tach, speed, fuel, volt and trim. In addition, an Infinity stereo with Bluetooth comes standard. (210/211)
- **B HELM CHAIR:** Take comfort in a premium helm seat with a flip-up bolster. (Shown with Gray Interior, standard on Sport Package)
- C LIGHTED CUP HOLDERS: Keep your drinks close at hand with a stylish look that stands out.
- **D** FAMILY FUN SEAT: Sit together or lounge alone in this accommodating spot that converts into a full sundeck.
- E MOVABLE BOW FILLER: Stretch out your legs or remove to increase the bow seating.

#### **STANDARD FEATURES:**

- » Lifetime +6 Warranty
- » Full Fiberglass Liner
- » Extended Swim Platform
- » Ski Tow Eye
- » In-Floor Storage
- » Bow Lounge Filler Cushion
- » Premium Helm Seat with Flip-Up Bolster
- » Fully Loaded Console with Tach, Speed, Fuel, Volt and Trim Gauges
- » AM/FM Stereo with Auxiliary Port for MP3 Player
- » BiminiTop with Storage Boot
- » Stainless Steel Rub Rail

- » Tilt Steering
- » Recessed Docking Lights
- RemovableTable
- » Flip-Up Bolster
- » Pull-Up Cleats
- Swim Mat

#### **OPTIONAL FEATURES:**

- LS Package
- Sport Package
- » Super Sport Package
- WakeTower
- » Mirror Bracket for Wake Tower
- » Sink with Transom Shower (250 and 230)

- Through Hull Exhaust
- Snap-On Cockpit Cover
- Snap-In Carpet
- Satellite Stereo Upgrade
- Remote Touch Pad
- Two Rear-Facing Speakers
- Lighted Cup Holders
- Underwater Lighting
- GPS
- Plumbed Livewell
- Change Room
- Wake Tower Board Racks
- Snap-In Sea Weave Floor Mat
- Extended Swim Platform




230 SCX I/O shown with LS and Super Sport Package





|             | Мах. НР | Fuel Capacity (gallons) | Length Overall | Beam | Weight (lbs.) (boat only) | Capacity (persons/lbs.) | Capacity (lbs.) | Inside Depth | Transom Width | Transom Height (for engine) | Chine Width (at transom) | Boat Motor and Trailer Packag | Weight (lbs.) | Deadrise (deg. at transom) |
|-------------|---------|-------------------------|----------------|------|---------------------------|-------------------------|-----------------|--------------|---------------|-----------------------------|--------------------------|-------------------------------|---------------|----------------------------|
| 250 SCX I/O | 430     | 75                      | 24' 3"         | 102" | 3550                      | (13) 1850               | 2050            | 37"          | 94"           | -                           | 90"                      | 29' 10"                       | 5025          | 17                         |
| 231 SCX I/O | 320     | 50                      | 21' 10"        | 102" | 3300                      | (13) 1850               | 2050            | 37"          | 94"           | -                           | 90"                      | 25' 4"                        | 4705          | 17                         |
| 230 SCX I/O | 320     | 50                      | 21' 10"        | 102" | 3300                      | (13) 1850               | 2050            | 37"          | 94"           | -                           | 90"                      | 25' 4"                        | 4705          | 17                         |
| 211 SCX I/O | 270     | 50                      | 20' 4"         | 102" | 2532                      | (12) 1700               | 1850            | 37"          | 94"           | -                           | 90"                      | 24' 1"                        | 3920          | 17                         |
| 210 SCX I/O | 270     | 50                      | 20' 4"         | 102" | 2532                      | (12) 1700               | 1850            | 37"          | 94"           | -                           | 90"                      | 24' 1"                        | 3920          | 17                         |





## STAR STEP SPORT STAR PACKAGE INCLUDES: • Two Tone Hull/Deck Stripe • LED Lighted Cup Holders Swim Mat Sport Star Graphic Lighted Speakers · Pop-Up Cleats · Stainless Steel Rub Rail Snap-In Carpet · Console Upgrade Stainless Steel Bimini Top • Gray Executive Interior STARCRAFT SEE PAGE 22 FOR ALL PACKAGE DETAILS.

## Where versatility meets **VELOCITY**.

With luxurious seating for up to 12 and sleek, contemporary styling, Star Step continues to be one of the most popular deckboats on the water. Its unique hull design reduces resistance in the water, and a longer running surface allows for faster planing, better fuel economy and overall better performance. A tan interior comes standard, and the Sport Star upgrade package features a stylish gray interior.

- A CONSOLE: Feel the control of a fully loaded console with gauges for monitoring tach, speed, fuel, volt and trim. (Sport Star)
- **B HELM CHAIR:** Take comfort in a premium helm seat with a flip-up bolster. (Shown with Gray Interior, standard on Sport Star Package)
- C FLIP-UP REAR LOUNGE: Relax comfortably or catch some rays on the flip-up rear sun pad.
- D IN-FLOOR STORAGE: Bring your gear along, and keep it safe and dry.
- **E FURNITURE:** Cruise in the comfort of spacious, soft vinyl seating.

#### **STANDARD FEATURES:**

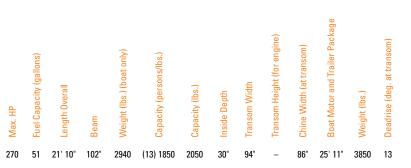
- » Lifetime +6 Warranty
- » Full Fiberglass Liner
- » Extended Swim Platform
- » Ski Tow Eye
- » In-Floor Storage
- » Premium Helm Seat with Flip-Up Bolster
- » Fully Loaded Console with Tach, Speed, Fuel, Volt and Trim Gauges
- » AM/FM Stereo with Auxiliary Port for MP3 Player
- » BiminiTop with Storage Boot

- » Tilt Steering
- » Recessed Docking Lights
- » Removable Table
- » Flip-Up Bolster

#### **OPTIONAL FEATURES:**

- » Bow Filler Cushion
- Wake Tower
- » Wake Tower Board Racks
- » Wake Tower Speakers
- Mirror Bracket for Wake Tower
- » Bow Shower

- » Through Hull Exhaust
- » Snap-On Cockpit Cover
- » Snap-In Carpet
- » Satellite Stereo Upgrade
- » Remote Touch Pad
- » Dual Battery Switch
- » Depth Gauge
- » Drop-Down Change Room Curtain
- » Snap-In Sea Weave Floor Mat
- » Swim Mat
- » Stainless Steel Rub Rail
- » Stainless Steel BiminiTop



#### **EXTERIOR COLORS:**

LIME ELECTRIC BLUE BLUE RED YELLOW

QUICKSILVER GRAY CHARCOAL

WHITE

BLACK

#### INTERIOR COLORS:

STANDARD

SPORT STAR UPGRADE











STAR STEP 220 I/O



## HIGH-SPIRITED deckboat performance.

Starcraft's Limited Series deckboats combine the luxurious comforts and spaciousness of a pontoon with the spirited handling and versatility of a vee-hulled runabout — giving you more ways to enjoy the water. The Modified Dihedral Vee Hull provides a smooth, dry ride and outstanding stability. Choose from I/O or outboard models, each fully appointed with great standard features.

- A CONSOLE: Feel the control of a fully loaded console with gauges for monitoring tach, speed, fuel, volt and trim.
- B HELM CHAIR: Take comfort in a premium helm seat with a flip-up bolster. (Shown with Executive
- c IN-FLOOR STORAGE: Bring your gear along, and keep it safe and dry.
- **D** TABLE: Dine or drink comfortably with a convenient built-in table. (Shown with Sport Star Interior)
- E FLIP-UP FAMILY FUN SEAT: Flip up the seat and sit together, or lounge alone in this accommodating spot. (Shown with Executive Brown Interior)

#### **STANDARD FEATURES:**

- » Lifetime +6 Warranty
- » Full Fiberglass Liner
- » Extended Swim Platform
- » Ski Tow Eye
- » In-Floor Storage
- » Premium Helm Seat with Flip-Up Bolster
- » Fully Loaded Console with Tach, Speed, Fuel, Volt and Trim Gauges
- » AM/FM Stereo with Auxiliary Port for MP3
- » BiminiTop with Storage Boot

- » Recessed Docking Lights
- » Removable Table
- » Extended Swim Platform

#### **OPTIONAL FEATURES:**

- » Sport Star Package
- » Fish Package (with 2 fishing seats and bases, rod holders and a plumbed baitwell)
- » Bow Filler Cushion
- » Wake Tower
- » Wake Tower Board Racks
- » Wake Tower Speakers

- » Mirror Bracket for Wake Tower
- » Bow Shower
- » Through Hull Exhaust
- » Stainless Steel Bimini Upgrade
- » Snap-On Cockpit Cover
- » Snap-In Carpet
- » Depth Gauge
- » Dual Battery Switch
- » Drop-Down Change Room Curtain
- » Snap-In Sea Weave Floor Mat
- » Swim Mat

LIMITED 2000 I/O





#### **EXTERIOR COLORS:**

LIME ELECTRIC BLUE BLUF RED YELLOW WHITE

QUICKSILVER GRAY CHARCOAL

BLACK

#### INTERIOR COLORS:

STANDARD **EXECUTIVE INTERIOR UPGRADE** SPORT STAR UPGRADE



LIMITED 2000 I/O

2715 (12) 1700 30"

Chine Width (at transom



# SCX OB CROSSOVER

#### LS PACKAGE INCLUDES:

- Snap-In Carpet
- · Lighted Cup Holders
- · LED Lighted Speakers
- · Two Rear-Facing Speakers

Remote Touch Pad

Underwater Lighting

· Transom Shower

- Sport Package
- Underwater Lights
- Aft Facing Speakers w/ Amp
   Black or Gray Bimini
- Lighted Speakers
- Exterior Accented Lights

#### SUPER SPORT PACKAGE INCLUDES:

- Silver Windshield
- Silver Wake Tower
- Blue or Green Interior Accents

**WYAMAHA**®



## Because POWER is always in style.

The unique crossover SCX OB series gives you runabout performance with deckboat capacity — delivering the best of both worlds in one stylish package. SCX outboard models feature the exclusive Modified Dihedral Cat Hull for smooth, stable handling that puts you in full control of up to 300 hp. The hull also provides for a more spacious interior, with an open bow that comfortably seats four.

- A CONSOLE: Feel the control of a fully loaded console with gauges for monitoring tach, speed, fuel, volt and trim. (250/230)
- B HELM CHAIR: Take comfort in a premium helm seat with a flip-up bolster. (Shown with Sport Star Interior)
- C MOVABLE BOW FILLER: Stretch out your legs or remove to increase the bow seating.
- D HEAD UNIT: With this spacious head unit, you'll have all the room you need for a convenient Porta Potti. (250/230)
- E GALLEY: Indulge in the luxury of an onboard wet bar, for an ultra-comfortable cruise. (250)

#### **STANDARD FEATURES:**

- » Full Fiberglass Liner
- » Extended Swim Platform
- » In-Floor Storage
- » Bow Lounge Filler Cushion
- » Premium Helm Seat with Flip-Up Bolster
- » Fully Loaded Console with Tach, Speed, Fuel, Volt and Trim Gauge
- » AM/FM Stereo with Auxiliary Port for MP3 Player
- » BiminiTop with Storage Boot
- » Tilt Hydraulic Steering

- » Recessed Docking Lights
- » Removable Table

#### **OPTIONAL FEATURES:**

- » LS Package
- » Sport Package
- » Super Sport Package
- » WakeTower
- » Wake Tower Board Racks (requires wake tower)
- » Wake Tower Speakers
- » Extended OB Platform

- » Mirror Bracket for Wake Tower
- » Sink with Transom Shower
- » Snap-On Cockpit Cover
- » Snap-In Carpet
- » Satellite Stereo Upgrade
- » Stereo with USB Port Upgrade
- » Lighted Cup Holders
- » Underwater Lighting
- » Plumbed Livewell
- » Pop-Up Change Room
- » GPS
- » Vacu Flush Head Unit (250 and 230)

|            | Мах. НР | Fuel Capacity (gallons) | Length Overall | Beam | Weight (lbs.) (boat only) | Capacity (persons/lbs.) | Capacity (lbs.) | Inside Depth | Transom Width | Transom Height (for engine) | Chine Width (at transom) | Boat Motor and Trailer Package | Weight (lbs.) | Deadrise (deg. at transom) |
|------------|---------|-------------------------|----------------|------|---------------------------|-------------------------|-----------------|--------------|---------------|-----------------------------|--------------------------|--------------------------------|---------------|----------------------------|
| 250 SCX OB | 300     | 75                      | 26'            | 102" | 3700                      | (13) 1850               | 2800            | 37"          | 94"           | 25"                         | 90"                      | 29' 10"                        | 5025          | 17                         |
| 231 SCX OB | 250     | 50                      | 22' 10"        | 102" | 3550                      | (13) 1825               | 2950            | 37"          | 94"           | 25"                         | 90"                      | 25' 4"                         | 4705          | 17                         |
| 230 SCX OB | 250     | 50                      | 22' 10"        | 102" | 3550                      | (13) 1825               | 2950            | 37"          | 94"           | 25"                         | 90"                      | 25' 4"                         | 4705          | 17                         |
| 211 SCX OB | 250     | 50                      | 21' 9"         | 102" | 2785                      | (12) 1700               | 2850            | 37"          | 94"           | 25"                         | 90"                      | 25' 7"                         | 3920          | 17                         |
| 210 SCX OB | 250     | 50                      | 21' 9"         | 102" | 2785                      | (12) 1700               | 2850            | 37"          | 94"           | 25"                         | 90"                      | 25' 7"                         | 3920          | 17                         |



LIME

ELECTRIC BLUE

RLUE

RED YELLOW

WHITE  $\Box$ 

QUICKSILVER GRAY

CHARCOAL BLACK

INTERIOR COLORS:

STANDARD

SPORT STAR UPGRADE











# COASTAL 2210 0B COASTAL 2210 0B About 15 box 15 box 25 b

shown with Sport Star and Offshore Package

#### SPORT STAR PACKAGE INCLUDES:

#### OFFSHORE PACKAGE INCLUDES:



## Big-time COMFORT. Big-water FUN.

The Coastal Series provides outstanding performance and hours of watersport fun for the whole family, without the need to spend time at the fuel pump. These deckboats boast deep, safety-minded interiors and industry-leading passenger and fuel capacities, so they are perfect for fishing, tubing and wakeboarding. Stainless steel fittings and low maintenance cockpits make the Coastal Series ideal for both freshwater and saltwater boating.

- A CONSOLE: Feel the control of a fully loaded console with gauges for monitoring tach, speed, fuel, volt and trim. (2009)
- B HELM CHAIR: Take comfort in a premium helm seat with a flip-up bolster. (Shown with Executive Brown Interior)
- c SINK: Indulge in the luxury of an onboard wet bar with integrated trash can for an ultra-comfortable cruise. (2009)
- CONSOLE: This fully loaded console is decked out with chrome-accented gauges, LED lighted toggle switches and a chrome spoked steering wheel. (2410/2210)
- **FURNITURE:** The Sport Star package features gray executive interior, and all coastal models have the water sport convenience of a rear entry. (Shown with Optional SkiTow and Sport Star Interior)
- **F HEAD UNIT:** With this spacious head unit, you'll have all the room you need for a convenient Porta Potti. (2410/2210)

#### STANDARD FEATURES:

- » Lifetime +6 Warranty
- » Full Fiberglass Liner
- » In-Floor Storage
- » Premium Helm Seat with Flip-up Bolster
- » Fully Loaded Console with Tach, Speed, Fuel, Volt and Trim Gauges
- » AM/FM Stereo with Auxiliary Port for MP3 Player
- » BiminiTop with Storage Boot

- » Recessed Docking Lights
- » Tilt Hydraulic Steering
- » Removable Table

#### **OPTIONAL FEATURES:**

- » Offshore Package
- » Bow Filler Cushion
- » Wake Tower
- » Ski Tow Bar
- » WakeTower Board Racks

- » Wake Tower Speakers
- » Mirror Bracket for Wake Tower
- » Snap-On Cover
- » Snap-In Carpet
- » Depth Finder
- » Dual Battery Switch
- » Trim Gauge
- » Remote Touch Pad
- » Snap-In Sea Weave Floor Mat
- » Swim Mat

# COASTAL 2410 OB 250 75 24' 1" 102" 2715 (12) 1702 2485 30" 94" 25" 90" 26' 2" 4166 17 COASTAL 2210 OB 250 51 21' 6" 102" 2840 (12) 1725 2500 32" 94" 25" 90" 26' 2" 4166 17 COASTAL 2009 0B 200 51 20' 4" 102" 2715 (12) 1700 2485 30" 94" 25" 86" 25' 11" 3680 13

#### **EXTERIOR COLORS:**

ELECTRIC BLUE

BLUE

RED

YELLOW WHITE

QUICKSILVER GRAY CHARCOAL

BLACK

#### INTERIOR COLORS:

STANDARD |

EXECUTIVE INTERIOR UPGRADE

SPORT STAR UPGRADE

















## SPACIOUSNESS has a sporty side.

With an expansive open floorplan, the Limited outboard single-console models give you great seating capacity and plenty of zip. Enjoy the comfort of lounge seating and sundecks, plus a premium helm seat. And for the anglers in your crowd, the OB Fish model features a livewell and removable fishing seats.

- A CONSOLE: Feel the control of a fully loaded console with gauges for monitoring tach, speed, fuel, volt and trim.
- **B HELM CHAIR:** Take comfort in a premium helm seat with an optional flip-up bolster. (Shown with Executive Brown Interior)
- c IN-FLOOR STORAGE: Bring your gear along, and keep it safe and dry.
- D LIVEWELL: Keep your catch fresh, so you can keep enjoying the day. (Limited 2000 OB)
- E SKITOW BAR: Seek the thrill of your favorite watersports with the perfect place to tie on. (Optional)

#### **STANDARD FEATURES:**

- » Lifetime +6 Warranty
- » Full Fiberglass Liner
- » In-Floor Storage
- » Premium Helm Seat
- » Fully Loaded Console with Tach, Speed, Fuel and Volt Gauges
- » AM/FM Stereo with Auxiliary Port for MP3 Player
- » BiminiTop with Storage Boot
- » Removable Table
- » Recessed Docking Lights
- » Hydraulic Steering
- » 1 Livewell (2000 OB Fish)

#### **OPTIONAL FEATURES:**

- » Sport Star Package
- » Bow Filler Cushion
- » WakeTower
- » Ski Tow Bar
- » WakeTower Board Racks
- » Wake Tower Speakers
- » Mirror Bracket for Wake Tower
- » Snap-On Cover
- » Snap-In Carpet
- » Depth Finder
- » Dual Battery Switch
- » Trim Gauge

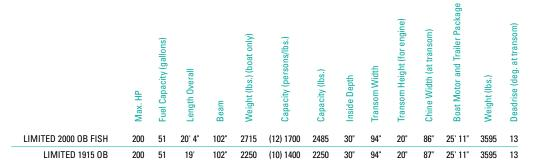
- » Remote Touch Pad
- » Stainless Steel Rub Rail
- » Snap-In Sea Weave Floor Mat
- » Flip-Up Bolster











INTERIOR COLORS:

QUICKSILVER GRAY

CHARCOAL

BLACK

**EXTERIOR COLORS:** 

ELECTRIC BLUE

LIME

RED YELLOW WHITE

STANDARD L
EXECUTIVE INTERIOR UPGRADE

SPORT STAR UPGRADE





## Run with a FAST crowd.

Cruising, skiing, tubing or simply hanging out — whatever you pleasure, it's all better in a Limited Runabout from Starcraft. These agile runabouts deliver quick acceleration and sporty handling and accommodate up to 320 hp. It's all complemented by great styling, plush furnishings and a sleek wrap-around windshield. Select from models ranging from 19 to 23 feet, each with a cushioned sundeck and extended rear swim platform that's perfect for watersports.

- A CONSOLE: Feel the control of a fully loaded console with gauges for monitoring tach, speed, fuel, volt and trim. (1918)
- **B HELM CHAIR:** Take comfort in a premium helm seat with a flip-up bolster.
- c FLIP-UP LOUNGER: Relax comfortably or catch some rays on the optional rear sun pad.
- 4-STEPTELESCOPING BOW LADDER: Climb aboard from the front of the boat for easier entry anywhere you dock.
- E BOW AREA: Spread out with enough seating and leg room to suit the whole family.

#### **STANDARD FEATURES:**

- » Lifetime +6 Warranty
- » Full Fiberglass Liner (Excludes 172 OB)
- » In-Floor Storage
- » Extended Swim Platform with Boarding Ladder (Excludes 172 OB)
- » Premium Helm Seat with Flip-Up Bolster
- » Fully Loaded Console with Tach, Speed, Fuel, Volt and Trim Gauges
- » Courtesy Lights
- » AM/FM Stereo with Auxiliary Port for MP3 Player

#### **OPTIONAL FEATURES:**

- » Premium Package (2321 Cuddy, 2321 and 2119)
- » All Star Package (1918 and 172 OB)
- » Bow Filler Cushion
- » Transom Shower Water System (NA on 1918 or 172 OB)
- » Wake Tower
- » Wake Tower Board Racks
- » Swim Platform Mat
- » Through Hull Exhaust

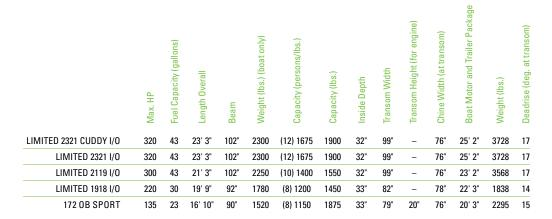
- » Bow/Cockpit Cover
- » BiminiTop
- » BiminiTop Enclosure Package
- » Snap-In Carpet (Excludes 172 OB)
- » Remote Touch Pad
- » Depth Finder
- » Tilt Steering
- » Underwater Lighting
- » Snap-In Sea Weave Floor Mat
















## **AVAILABLE PACKAGES**









#### LS

- » Snap-In Carpet
- » Lighted Cup Holders
- » LED Lighted Speakers » Two Rear-Facing Speakers
- » Remote Touch Pad
- » Transom Shower
- » Underwater Lighting

#### **SPORT**

- » Black Windshield Frame
- » Black Dash
- » Gray Interior
- » Black Wake Tower w/
- » Board Racks
- » Wake Tower Mirror
- » Snap-In Carpet
- » Sport Graphic/Color

#### **SUPER SPORT**

- » Sport Package
- » Underwater Lights
- » Aft Facing Speakers w/
- » Lighted Speakers
- » Exterior Accented Lights
- » Silver Windshield
- » Silver Wake Tower
- » Black or Gray Bimini
- » Blue or Green Interior

#### **ALL STAR**

- » Sport Graphic
- » Gray Interior
- » Flip-Up Bolster
- » Stainless Steel Rub Rail
- » Pull-Up Cleats
  - » Tilt Steering
  - » LED Lighted Cup







#### **PREMIUM**

- » Premium Furniture
- » Pull-Up Cleats
- » Snap-In Carpet
- » Upgraded Helm Chairs
- » Stainless Steel Rub Rail
- » Depth Finder
- » Bow Ladder/Grab
- » Tilt Steering
- » Stainless Steel Speaker
- » Full Sun Deck
- » LED Lights
- » LED Lighted Cup Holders

#### **OFFSHORE**

- » Stainless Steel Rub Rail
- » Pressurized Water System with Hand Held System
- » Ski Tow

#### **SPORT STAR**

- » Two Tone Hull/Deck Stripe
- » Sport Star Graphic
- » Stainless Steel Rub Rail
- » Gray Executive Interior
- » Flip-Up Bolster
- » LED Lighted Cup Holders
- » Lighted Speakers
- » Snap-In Carpet
- » Stainless Steel BiminiTop

- » Family Fun Seat (Limited 2000 I/O)
- » Dark Windscreen (Limited 2000 I/O)
- » Tilt Steering (Limited 2000 I/O)
- » Swim Mat (Star Step 220 I/O)
- » Console Upgrade (Star Step 220 I/O)

## OPTIONS





#### **CANVAS**

- » WAKETOWER BIMINI
- » BOW COCKPIT COVER







#### **SPORT ACCESSORIES**

- » SKITOWER BAR
- » WAKEBOARD RACKS
- » WAKETOWER









#### **INTERIOR**

- » FLIP-UP BOLSTER
- » IN-DASH GPS
- » LIGHTED CUP HOLDERS/SPEAKER
- » SNAP-IN CARPET









#### **EXTERIOR**


- » EXT BRACKET
- » UNDERWATER LIGHTS
- » SWIM AND TRANSOM MAT (TAN OR GRAY)
- » EXTENDED SWIM PLATFORM

## COLOR OPTIONS

#### More **COLORS**, more possibilities.

Put the finishing touch on your Starcraft with your choice of any of the colors below on any model. Use the diagrams here to design the combination that shows off your unique style.

Visit starcraftmarine.com to customize your colors.






Customize your Starcraft with an Evinrude E-tec G2 engine that offers multiple engine panel colors and accent stripes to match any color combination you choose.






## LIMITED STANDARD



## LIMITED SPORTSTAR



## STARSTEP STANDARD



## STARSTEP SPORTSTAR



## **COASTAL STANDARD**



## **COASTAL SPORTSTAR**



<sup>\*</sup> ALL BLACK SHADED AREAS ARE STANDARD WHITE.

## STANDARDS & OPTIONS

|  | 250 SCX I/O | 231 SCX I/O | 230 SCX I/O | 211 SCX I/O | 210 SCX I/O | STAR STEP 220 I/O | LIMITED 2000 I/O | 250 SCX 0B | 231 SCX 0B | 230 SCX 0B | 211 SCX OB | 210 SCX 0B | COASTAL 2410 OB | COASTAL 2210 OB | COASTAL 2009 OB | LIMITED 2000 OB FISH | LIMITED 1915 OB |
|--|-------------|-------------|-------------|-------------|-------------|-------------------|------------------|------------|------------|------------|------------|------------|-----------------|-----------------|-----------------|----------------------|-----------------|
| HULL CONSTRUCTION                                      |             |             |             |             |             |                   |                  |            |            |            |            |            |                 |                 |                 |                      |                 |
| Lifetime Hull Warranty                                 | S           | S           | S           | S           | S           | S                 | S                | S          | S          | S          | S          | S          | S               | S               | S               | S                    | S               |
| 6-year Blister Warranty                                | S           | S           | S           | S           | S           | S                 | S                | S          | S          | S          | S          | S          | S               | S               | S               | S                    | S               |
| 24-Ounce Woven Roving Fiberglass with 6-inch Overlap   | S           | S           | S           | S           | S           | S                 | S                | S          | S          | S          | S          | S          | S               | S               | S               | S                    | S               |
| Reverse Chine Hull                                     | S           | S           | S           | S           | S           | S                 | S                | S          | S          | S          | S          | S          | S               | S               | S               | S                    | S               |
| Integrated Interlocking<br>Stringer System             | S           | S           | S           | S           | S           | S                 | S                | •          | •          | •          | S          | S          | •               | •               | •               | •                    | •               |
| Composite Stringer and Transoms                        | •           | •           | •           | •           | •           | •                 | •                | S          | S          | S          | •          | •          | S               | S               | S               | S                    | S               |
| Full Fiberglass Liner                                  | S           | S           | S           | S           | S           | S                 | S                | S          | S          | S          | S          | S          | S               | S               | S               | S                    | S               |
| Extended Stern Swim Platform with Boarding Ladder      | S           | S           | S           | S           | S           | S                 | 0                | S          | S          | S          | S          | S          | S               | S               | •               | •                    | •               |
| Marine Grade UV Stable<br>Upholstery Vinyl             | S           | S           | S           | S           | S           | S                 | S                | S          | S          | S          | S          | S          | S               | S               | S               | S                    | s               |
| Stainless Steel Gunnel Rail                            | S           | S           | S           | S           | S           | S                 | 0                | S          | S          | S          | S          | S          | 0               | 0               | 0               | 0                    | 0               |
| Ski Tow Eye  | S           | S           | S           | S           | S           | S                 | S                | S          | S          | S          | S          | S          | 0               | 0               | 0               | 0                    | 0               |
| СОСКРІТ  |             |             |             |             |             |                   |                  |            |            |            |            |            |                 |                 |                 |                      |                 |
| 750 GPH Easy-Service Cartridge<br>Automatic Bilge Pump | S           | S           | S           | S           | S           | S                 | S                | S          | S          | S          | S          | S          | S               | S               | S               | S                    | S               |
| 750 GPH Easy-Service Cartridge<br>Livewell Inlet Pump  | •           |             | •           | •           | •           | 0                 | 0                | 0          | 0          | 0          | •          | •          | 0               | 0               | S               | 0                    | 0               |
| 145 CFM Engine Compartment<br>Ventilation Blower       | S           | S           | S           | S           | S           | S                 | S                | •          | •          | •          | •          | •          | •               | •               | •               |                      | •               |
| Premium Helm Seat                                      | S           | S           | S           | S           | S           | S                 | S                | S          | S          | S          | S          | S          | S               | S               | S               | S                    | S               |
| Removable Snap-In Carpet                               | 0           | 0           | 0           | 0           | 0           | 0                 | 0                | 0          | 0          | 0          | 0          | 0          | 0               | 0               | 0               | 0                    | 0               |
| Transom Walk-Through                                   | S           | S           | S           | S           | S           | S                 | S                | S          | S          | S          | S          | S          | S               | S               | S               | S                    | S               |
| Mooring Cleats (Qty)                                   | 6           | 6           | 6           | 6           | 6           | 4                 | 4                | 6          | 6          | 6          | 6          | 6          | 4               | 4               | 4               | 4                    | 4               |
| In-Floor Storage                                       | S           | S           | S           | S           | S           | S                 | S                | S          | S          | S          | S          | S          | S               | S               | S               | S                    | S               |
| Removable Table with<br>Screw-In Base                  | S           | S           | S           | S           | S           | S                 | S                | S          | S          | S          | S          | S          | S               | S               | S               | S                    | S               |
| Removable Cooler (Qty. in Qts)                         | 36          | 36          | 36          | •           | •           | 36                | 36               | •          | •          | •          | •          | •          | 36              | 36              | 36              | 36                   | 36              |
| Drop Down Curtain with Porta Potti                     | •           | •           | •           | •           | •           | 0                 | 0                | •          | •          | •          | •          | •          | •               | •               | •               | 0                    | 0               |
| Lighted Head with Porta Potti<br>and Locking Door      | S           | •           | S           | •           | •           | •                 | •                | S          | •          | S          | •          | •          | S               | S               | S               | •                    | •               |
| Fiberglass Aerated Baitwell                            | •           | •           | •           | •           | •           | 0                 | 0                | 36         | •          | 0          | •          | •          | 0               | S               | S               | S                    | 0               |
| Rod Holders or Rod Storage                             | •           | •           | •           | •           | •           | 0                 | 0                | •          | •          | •          | •          | •          | 0               | 0               | S               | S                    | 0               |
| Removable Fishing Seat                                 | •           | •           | •           | •           | •           | 0                 | 0                | 0          | 0          | 0          | •          | •          | 0               | 0               | S               | S                    | 0               |

|   | 250 SCX I/O | 231 SCX I/O | 230 SCX I/O | 211 SCX I/O | 210 SCX I/O | STAR STEP 220 I/O | LIMITED 2000 I/O | 250 SCX 0B | 231 SCX OB | 230 SCX OB | 211 SCX 0B | 210 SCX OB | COASTAL 2410 OB | COASTAL 2210 OB | COASTAL 2009 OB | LIMITED 2000 OB FISH | LIMITED 1915 OB |
|---|-------------|-------------|-------------|-------------|-------------|-------------------|------------------|------------|------------|------------|------------|------------|-----------------|-----------------|-----------------|----------------------|-----------------|
| DASH AND CONSOLE  |             |             |             |             |             |                   |                  |            |            |            |            |            |                 |                 |                 |                      |                 |
| Tachometer  | S           | S           | S           | S           | S           | S                 | S                | S          | S          | S          | S          | S          | S               | S               | S               | S                    | S               |
| Speedometer   | S           | S           | S           | S           | S           | S                 | S                | S          | S          | S          | S          | S          | S               | S               | S               | S                    | S               |
| Fuel Gauge  | S           | S           | S           | S           | S           | S                 | S                | S          | S          | S          | S          | S          | S               | S               | S               | S                    | S               |
| Volt Gauge  | S           | S           | S           | S           | S           | S                 | S                | S          | S          | S          | S          | S          | S               | S               | S               | S                    | S               |
| Temperature Gauge                                       | S           | S           | S           | S           | S           | S                 | S                | •          | •          | •          | S          | S          | •               | •               | •               | •                    | •               |
| Trim Gauge  | S           | S           | S           | S           | S           | S                 | S                | •          | •          | •          | S          | S          | 0               | 0               | 0               | 0                    | 0               |
| In-Dash GPS   | 0           | 0           | 0           | 0           | 0           | •                 | •                | 0          | 0          | 0          | 0          | 0          | •               | •               | •               | •                    | •               |
| AM/FM Stereo with Auxiliary Port                        | S           | S           | S           | S           | S           | S                 | S                | S          | S          | S          | S          | S          | S               | S               | S               | S                    | S               |
| Marine Grade Speakers (Qty)                             | 6           | 6           | 6           | 4           | 4           | 4                 | 2                | 4          | 4          | 4          | 4          | 4          | 4               | 4               | 4               | 2                    | 2               |
| Digital Depth Finder                                    | S           | S           | S           | S           | S           | 0                 | 0                | S          | S          | S          | S          | S          | 0               | 0               | 0               | 0                    | 0               |
| ELECTRICAL  |             |             |             |             |             |                   |                  |            |            |            |            |            |                 |                 |                 |                      |                 |
| Power Point   | S           | S           | S           | S           | S           | S                 | S                | S          | S          | S          | S          | S          | S               | S               | S               | S                    | S               |
| Courtesy Lights   | S           | S           | S           | S           | S           | S                 | S                | S          | S          | S          | S          | S          | S               | S               | S               | S                    | S               |
| Docking Lights  | S           | S           | S           | S           | S           | S                 | S                | S          | S          | S          | S          | S          | S               | S               | S               | S                    | S               |
| Remote Touch Pad Control<br>for Stereo at Stern         | 0           | 0           | 0           | 0           | 0           | 0                 | 0                | 0          | 0          | 0          | 0          | 0          | 0               | 0               | 0               | 0                    | 0               |
| Dual Battery Switch                                     | 0           | 0           | 0           | 0           | 0           | 0                 | 0                | 0          | 0          | 0          | 0          | 0          | 0               | 0               | 0               | 0                    | 0               |
| PLUMBING  |             |             |             |             |             |                   |                  |            |            |            |            |            |                 |                 |                 |                      |                 |
| Freshwater Sink with Pump Faucet                        | S           | 0           | 0           | •           | •           | S                 | S                | S          | 0          | 0          | •          | •          | •               | •               | •               | S                    | S               |
| Pressurized Freshwater Shower with Sink                 | 0           | 0           | 0           | 0           | 0           | 0                 | 0                | 0          | 0          | 0          | 0          | 0          | S               | S               | S               | 0                    | 0               |
| Fiberglass Integrated Sink<br>with Standard Pump Faucet | •           | •           | •           | •           |             | S                 | S                | •          | •          |            | •          | •          | •               | •               | •               | S                    | S               |
| STEERING  |             |             |             |             |             |                   |                  |            |            |            |            |            |                 |                 |                 |                      |                 |
| Tilt Steering   | S           | S           | S           | S           | S           | S                 | 0                | S          | S          | S          | S          | S          | S               | S               | S               | 0                    | 0               |
| Tilt Hydraulic Steering                                 | •           | •           | •           | •           | •           | •                 | •                | S          | S          | S          | S          | S          | S               | S               | S               | S                    | S               |
| CANVAS  |             |             |             |             |             |                   |                  |            |            |            |            |            |                 |                 |                 |                      |                 |
| Bimini Top and Storage Boot                             | S           | S           | S           | S           | S           | S                 | S                | S          | S          | S          | S          | S          | S               | S               | S               | S                    | S               |
| Cockpit Cover   | 0           | 0           | 0           | 0           | 0           | 0                 | 0                | 0          | 0          | 0          | 0          | 0          | 0               | 0               | 0               | 0                    | 0               |
| Bow Tonneau Cover                                       | 0           | 0           | 0           | •           | 0           | •                 | •                | 0          | 0          | 0          | •          | 0          | 0               | 0               | •               |                      | •               |
| Canvas Enclosure: Visor, Sides<br>and Aft Curtain       | 0           | 0           | 0           | •           | 0           | •                 | •                | 0          | 0          | 0          |            | 0          | 0               | 0               | •               | •                    |                 |
| OPTIONS   |             |             |             |             |             |                   |                  |            |            |            |            |            |                 |                 |                 |                      |                 |
| Wake Tower  | 0           | 0           | 0           | 0           | 0           | 0                 | 0                | 0          | 0          | 0          | 0          | 0          | 0               | 0               | 0               | 0                    | 0               |
| Baitwell, 1 Fish Seat, Rod Storage                      | •           |             | •           | •           | •           | •                 | •                |            | •          | •          | •          | •          | •               | •               | •               | •                    | 0               |
| Baitwell, 2 Fish Seats, Rod Storage                     | •           | •           | •           | •           | •           | 0                 | 0                | •          | •          | •          | •          | •          | •               | •               | S               | S                    | •               |
| Extended Platform Boarding Pad                          |             |             |             |             |             | 0                 | 0                | •          |            |            |            |            |                 |                 |                 |                      | •               |

|  | 9                      |                  |                  |                  |              |
|--|------------------------|------------------|------------------|------------------|--------------|
|  | LIMITED 2321 CUDDY I/O | 9/1              | 0/16             | 91/0             | Þ            |
|  | ) 232                  | ) 232            | 2115             | 31918            | SPOR         |
|  | MTE                    | LIMITED 2321 I/O | LIMITED 2119 I/O | LIMITED 1918 I/O | 172 OB SPORT |
|  | 5                      | 5                | 5                | 5                | 17.          |
| HULL CONSTRUCTION                                    |                        |                  |                  |                  |              |
| Lifetime Hull Warranty                               | S                      | S                | S                | S                | S            |
| 6-year Blister Warranty                              | S                      | S                | S                | S                | S            |
| 24-Ounce Woven Roving Fiberglass with 6-inch Overlap | S                      | S                | S                | S                | S            |
| Reverse Chine Hull                                   | S                      | S                | S                | S                | S            |
| Integrated Interlocking Stringer System              | S                      | S                | S                | S                | S            |
| Full Fiberglass Liner                                | S                      | S                | S                | S                | •            |
| Extended Stern Swim Platform with Boarding Ladder    | S                      | S                | S                | S                | •            |
| Marine Grade UV Stable Upholstery Vinyl              | S                      | S                | S                | S                | S            |
| Stainless Steel Gunnel Rail                          | 0                      | 0                | 0                | 0                | 0            |
| Ski Tow Eye  | S                      | S                | S                | S                | 0            |
| СОСКРІТ  |                        |                  |                  |                  |              |
| 145 CFM Engine Compartment Ventilation Blower        | S                      | S                | S                | S                | •            |
| Premium Helm Seat                                    | S                      | S                | S                | S                | S            |
| Removable Snap-In Carpet                             | 0                      | 0                | 0                | 0                | •            |
| Transom Walk-Through                                 | S                      | S                | S                | S                | •            |
| Mooring Cleats (Qty)                                 | 4                      | 4                | 4                | 4                | 4            |
| In-Floor Storage                                     | S                      | S                | S                | S                | S            |
| Removable Table with Screw-In Base                   | S                      | S                | S                | S                | S            |
| DASH AND CONSOLE                                     |                        |                  |                  |                  |              |
| Tachometer   | S                      | S                | S                | S                | S            |
| Speedometer  | S                      | S                | S                | S                | S            |
| Fuel Gauge   | S                      | S                | S                | S                | S            |
| Volt Gauge   | S                      | S                | S                | S                | S            |
| Temperature Gauge                                    | S                      | S                | S                | S                | •            |
| Trim Gauge   | S                      | S                | S                | S                | 0            |
| AM/FM Stereo with Auxiliary Port                     | S                      | S                | S                | S                | S            |
| Marine Grade Speakers (Qty)                          | 4                      | 4                | 4                | 4                | 2            |
| Digital Depth Finder                                 | 0                      | 0                | 0                | 0                | 0            |

|  | LIMITED 2321 CUDDY I/O | LIMITED 2321 I/O | LIMITED 2119 I/O | LIMITED 1918 I/O | 172 OB SPORT |
|--|------------------------|------------------|------------------|------------------|--------------|
| ELECTRICAL                                     |                        |                  |                  |                  |              |
| Power Point                                    | S                      | S                | S                | S                | •            |
| Courtesy Lights                                | S                      | S                | S                | S                | •            |
| Remote Touch Pad Control for Stereo at Stern   | 0                      | 0                | 0                | 0                | 0            |
| Dual Battery Switch                            | •                      | •                | •                | •                | 0            |
| STEERING                                       |                        |                  |                  |                  |              |
| Tilt Steering                                  | 0                      | 0                | 0                | 0                | 0            |
| CANVAS   |                        |                  |                  |                  |              |
| Bimini Top and Storage Boot                    | 0                      | 0                | 0                | 0                | 0            |
| Cockpit Cover                                  | 0                      | 0                | 0                | 0                | 0            |
| Bow Tonneau Cover                              | •                      | 0                | 0                | 0                | 0            |
| Canvas Enclosure: Visor, Sides and Aft Curtain | 0                      | 0                | 0                | 0                | 0            |
| OPTIONS  |                        |                  |                  |                  |              |
| Wake Tower                                     | 0                      | 0                | 0                | 0                | 0            |
| Livewell, 1 Fish Seat, Rod Storage             | •                      | •                | •                | •                | 0            |
| Extended Platform Boarding Pad                 | 0                      | 0                | 0                | 0                | 0            |



FOR THE LATEST NEWS, MODEL UPDATES AND OTHER INFORMATION, PLEASE VISIT STARCRAFTMARINE.COM.

**TOTALK TO THE DEALER NEAREST YOU, DIAL 1-866-772-4538.** 

Connects directly to dealer. Please call during business hours.





STARCRAFT PROUDLY OFFERS:











Find us on:







